BY ADDRESS RESORTS

TOWER 1 FLOOR PLAN

EMAAR

BY ADDRESS RESORTS

TOWER 1

1 BEDROOM

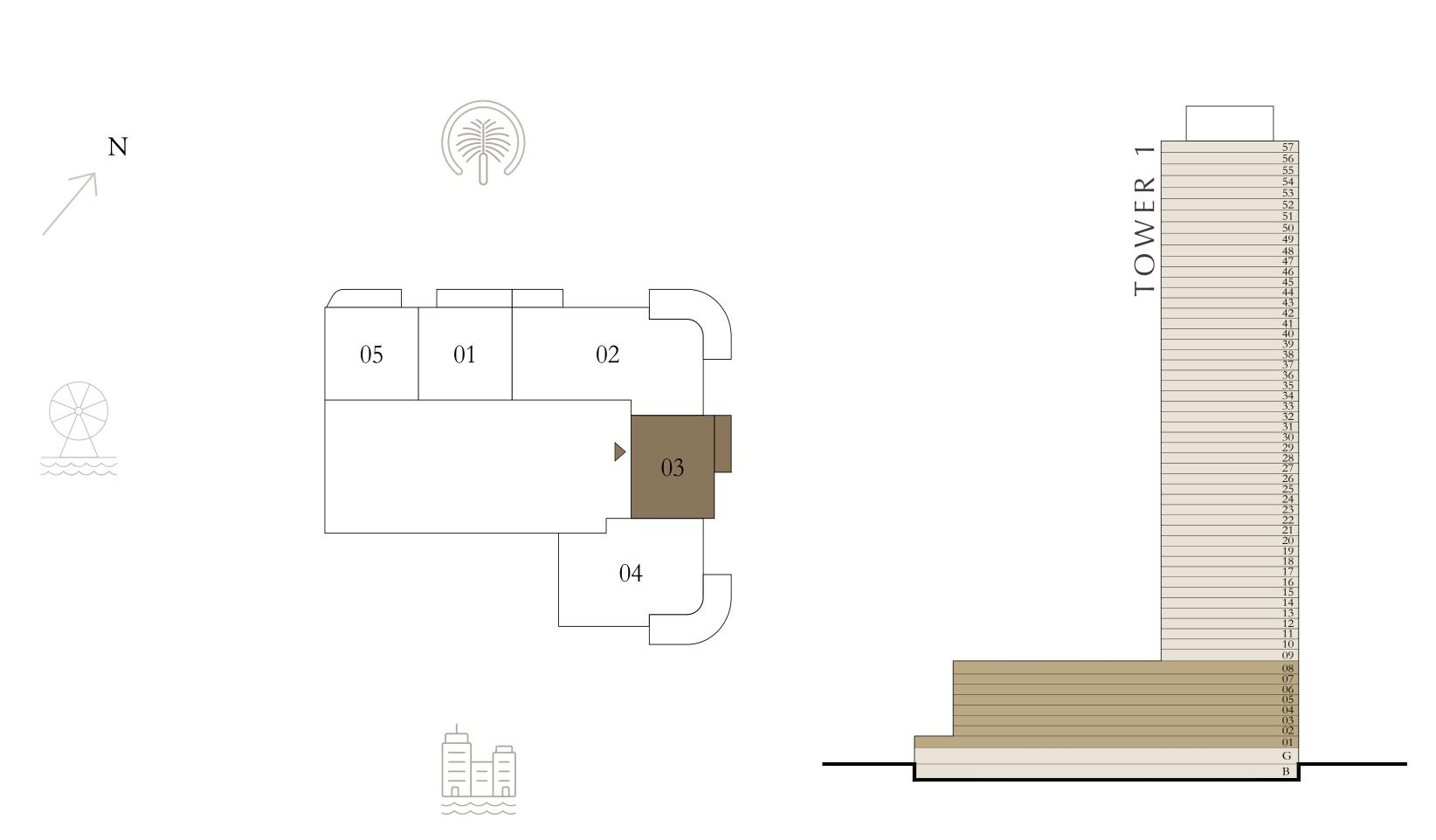
LEVEL 1-8

UNIT 03

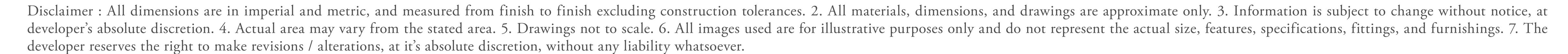
	SUITE AREA	657.89 SQ.FT.	61.12 SQ.M.	
BALCONY AREA		86.86 SQ.FT.	8.07 SQ.M.	
	TOTAL AREA	744.75 SQ.FT.	69.19 SQ.M.	

KEY PLAN LEVEL

KEY SECTION









BY ADDRESS RESORTS

TOWER 1

1 BEDROOM

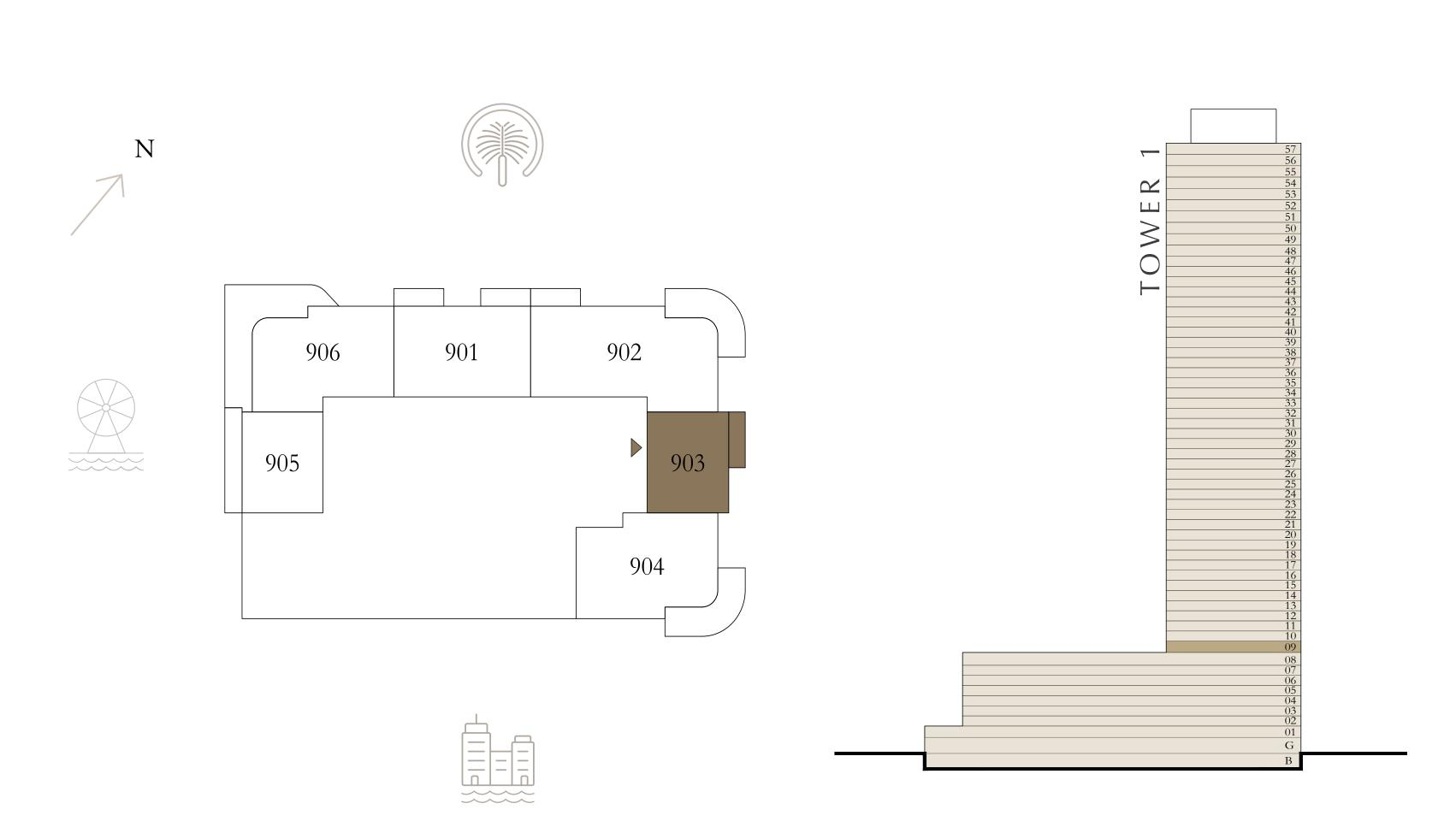
LEVEL 9

UNIT 03

SUITE AREA	657.89 SQ.FT.	61.12 SQ.M.	
BALCONY AREA	86.86 SQ.FT.	8.07 SQ.M.	
TOTAL AREA	744.75 SQ.FT.	69.19 SQ.M.	

KEY PLAN LEVEL

KEY SECTION





Disclaimer: All dimensions are in imperial and metric, and measured from finish to finish excluding construction tolerances. 2. All materials, dimensions, and drawings are approximate only. 3. Information is subject to change without notice, at developer's absolute discretion. 4. Actual area may vary from the stated area. 5. Drawings not to scale. 6. All images used are for illustrative purposes only and do not represent the actual size, features, specifications, fittings, and furnishings. 7. The developer reserves the right to make revisions / alterations, at it's absolute discretion, without any liability whatsoever.



BY ADDRESS RESORTS

TOWER 1

1 BEDROOM

LEVEL 10-24

UNIT 03

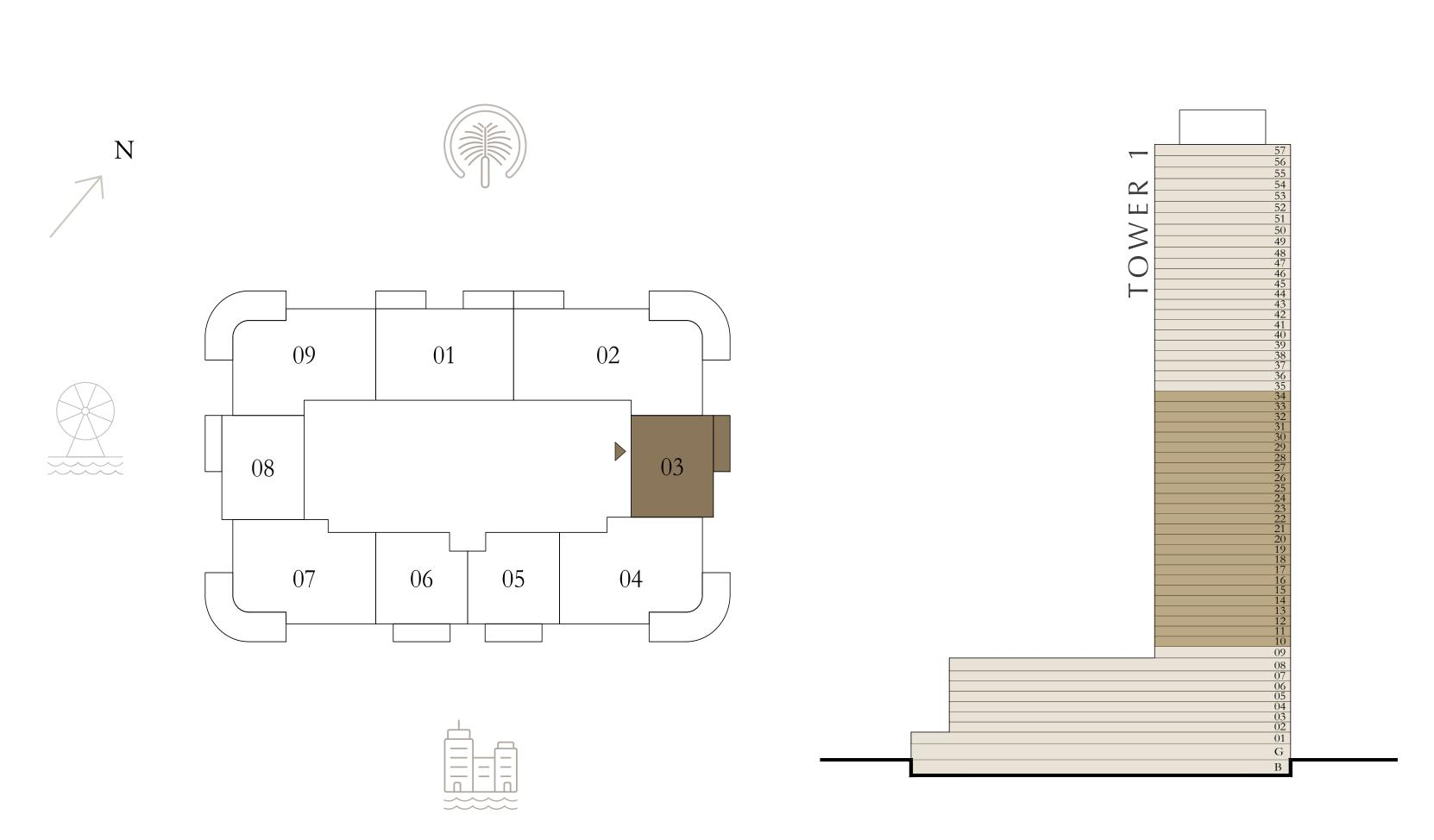
SUITE AREA	657.89 SQ.FT.	61.12 SQ.M.	
BALCONY AREA	86.86 SQ.FT.	8.07 SQ.M.	
TOTAL AREA	744.75 SQ.FT.	69.19 SQ.M.	

1 [] / []	25-34	UNIT	\cap
	/) -) 4		() ~


SUITE AREA	653.91 SQ.FT.	60.75 SQ.M.
BALCONY AREA	86.86 SQ.FT.	8.07 SQ.M.
TOTAL AREA	740.77 SQ.FT.	68.82 SQ.M.

KEY PLAN LEVEL

KEY SECTION









BY ADDRESS RESORTS

TOWER 1

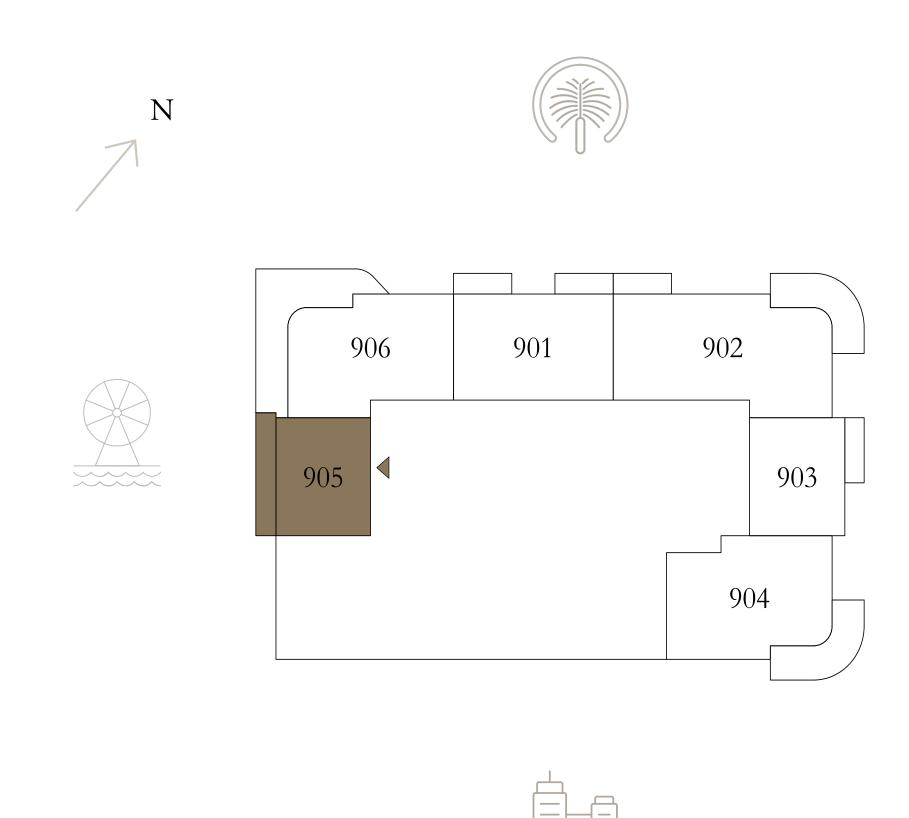
1 BEDROOM


LEVEL 9

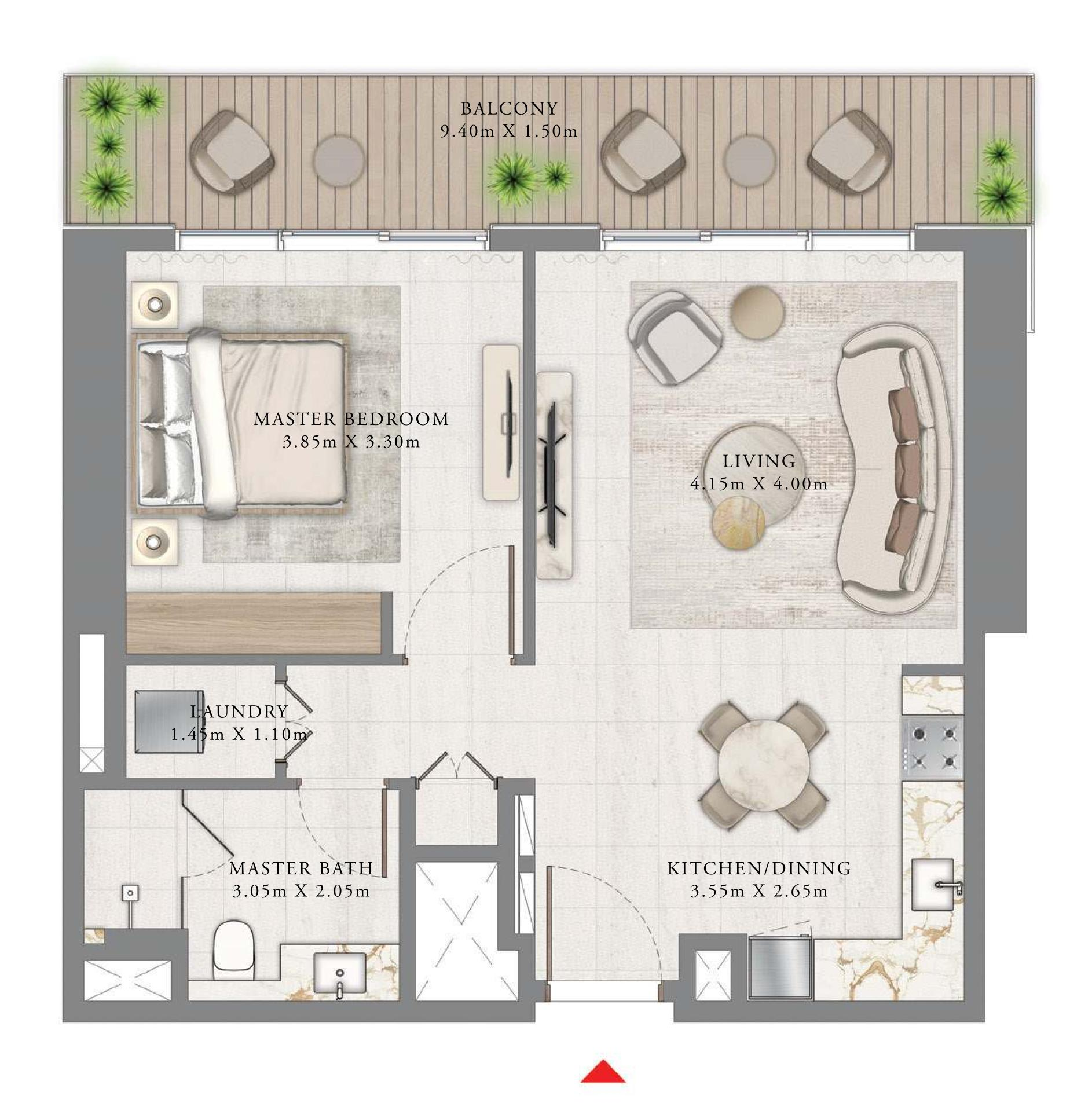
UNIT 05

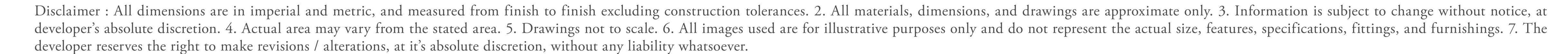
SUITE AREA	664.56 SQ.FT.	61.74 SQ.M.	
BALCONY AREA	158.23 SQ.FT.	14.70 SQ.M.	
TOTAL AREA	822.79 SQ.FT.	76.44 SQ.M.	

KEY PLAN LEVEL











BY ADDRESS RESORTS

TOWER 1

1 BEDROOM

LEVEL 10-24

UNIT 08

SUITE AREA	665.10 SQ.FT.	61.79 SQ.M.
BALCONY AREA	86.76 SQ.FT.	8.06 SQ.M.
TOTAL AREA	751.86 SQ.FT.	69.85 SQ.M.

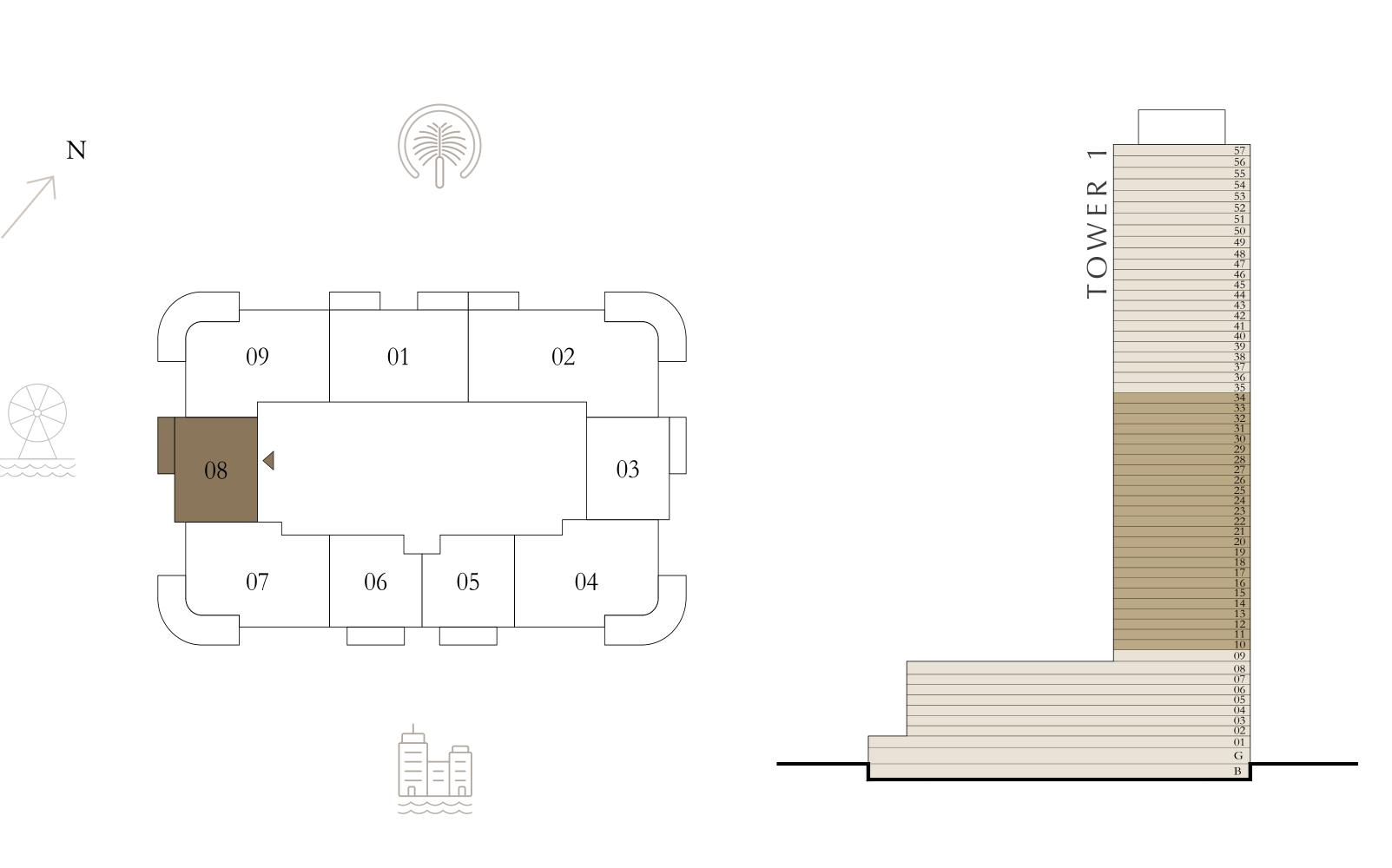
- 1	, –		O F	0.4
⊢ \	/ -	1	ソト	-34
L \	/ L		Δ	ーノエ

UNIT 08


SUITE AREA	661.01 SQ.FT.	61.41 SQ.M.	
BALCONY AREA	86.86 SQ.FT.	8.07 SQ.M.	
TOTAL AREA	747.87 SQ.FT.	69.48 SQ.M.	

KEY PLAN LEVEL

KEY SECTION









BY ADDRESS RESORTS

TOWER 1

1 BEDROOM

LEVEL 10-34

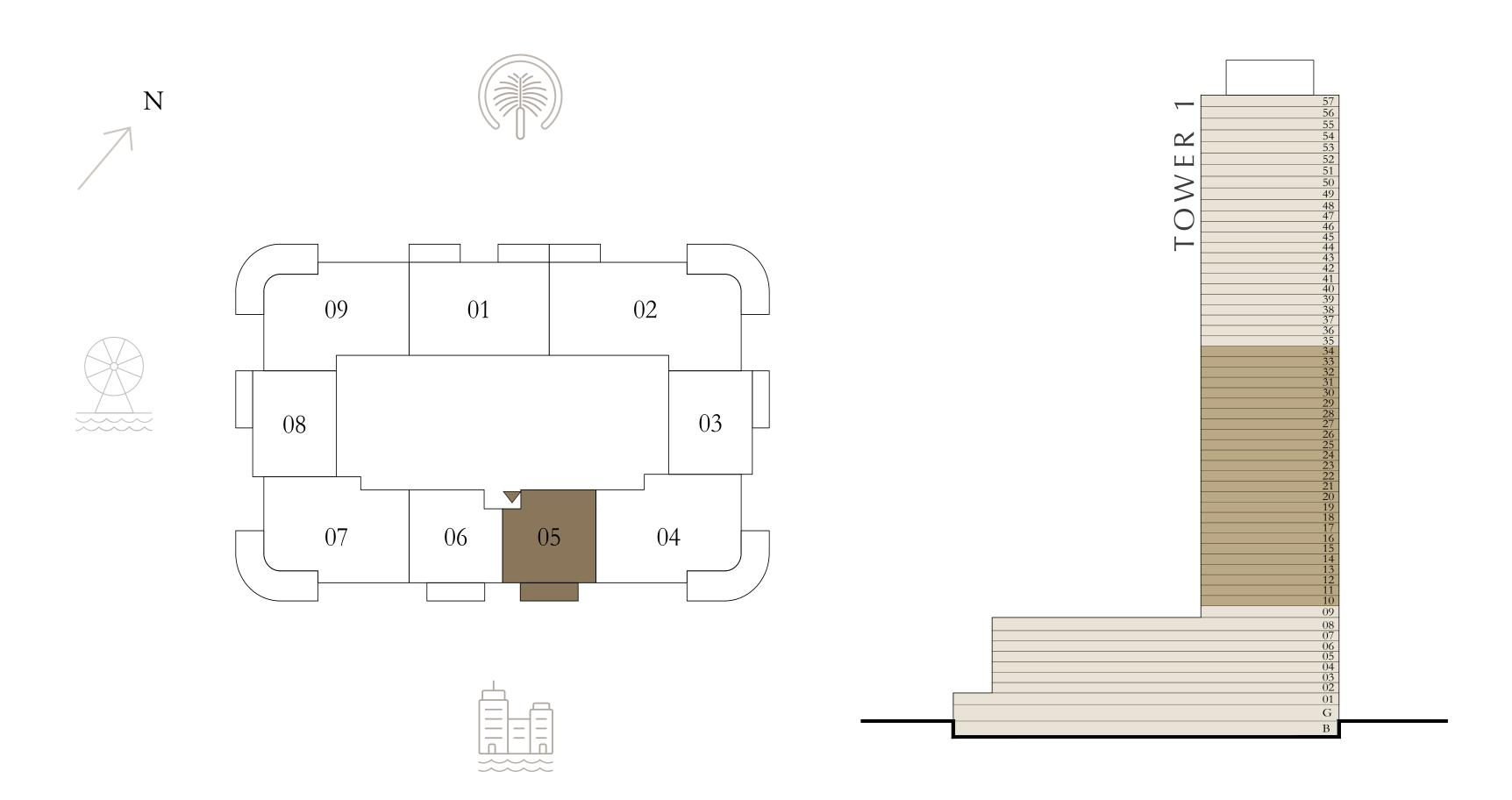
UNIT 05

SUITE AREA	648.74 SQ.FT.	60.27 SQ.M.
BALCONY AREA	87.30 SQ.FT.	8.11 SQ.M.
TOTAL AREA	736.04 SQ.FT.	68.38 SQ.M.

KEY PLAN LEVEL

KEY SECTION

10-34





Disclaimer: All dimensions are in imperial and metric, and measured from finish to finish excluding construction tolerances. 2. All materials, dimensions, and drawings are approximate only. 3. Information is subject to change without notice, at developer's absolute discretion. 4. Actual area may vary from the stated area. 5. Drawings not to scale. 6. All images used are for illustrative purposes only and do not represent the actual size, features, specifications, fittings, and furnishings. 7. The developer reserves the right to make revisions / alterations, at it's absolute discretion, without any liability whatsoever.



BY ADDRESS RESORTS

TOWER 1

1 BEDROOM

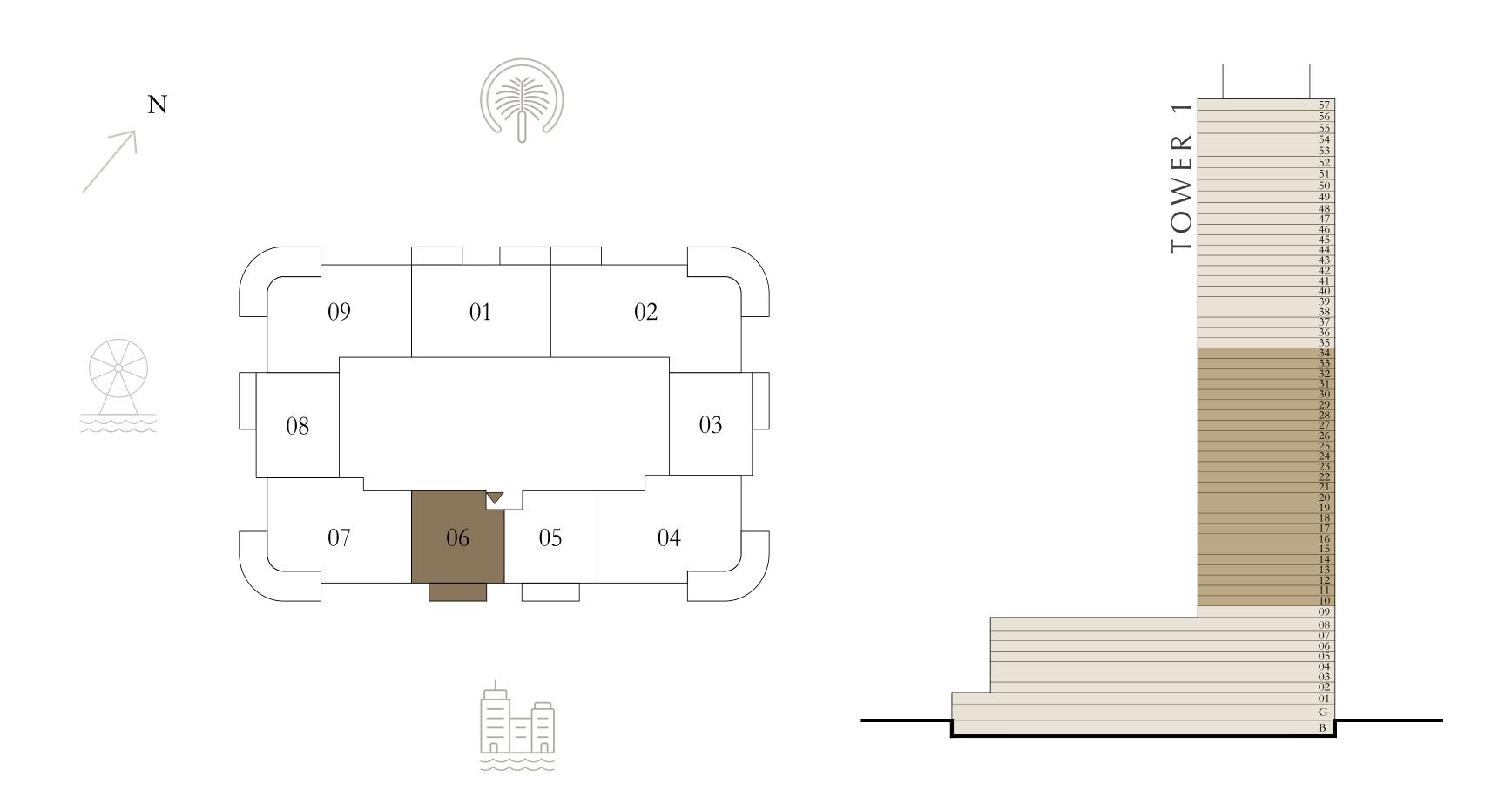
LEVEL 10-34

UNIT 06

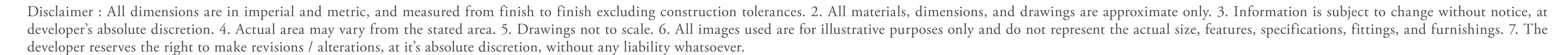
SUITE AREA	648.74 SQ.FT.	60.27 SQ.M.
BALCONY AREA	87.30 SQ.FT.	8.11 SQ.M.
TOTAL AREA	736.04 SQ.FT.	68.38 SQ.M.

KEY PLAN LEVEL

KEY SECTION









BY ADDRESS RESORTS

TOWER 1

BEDROOM

LEVEL 1-8

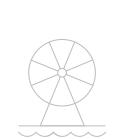
UNIT 01

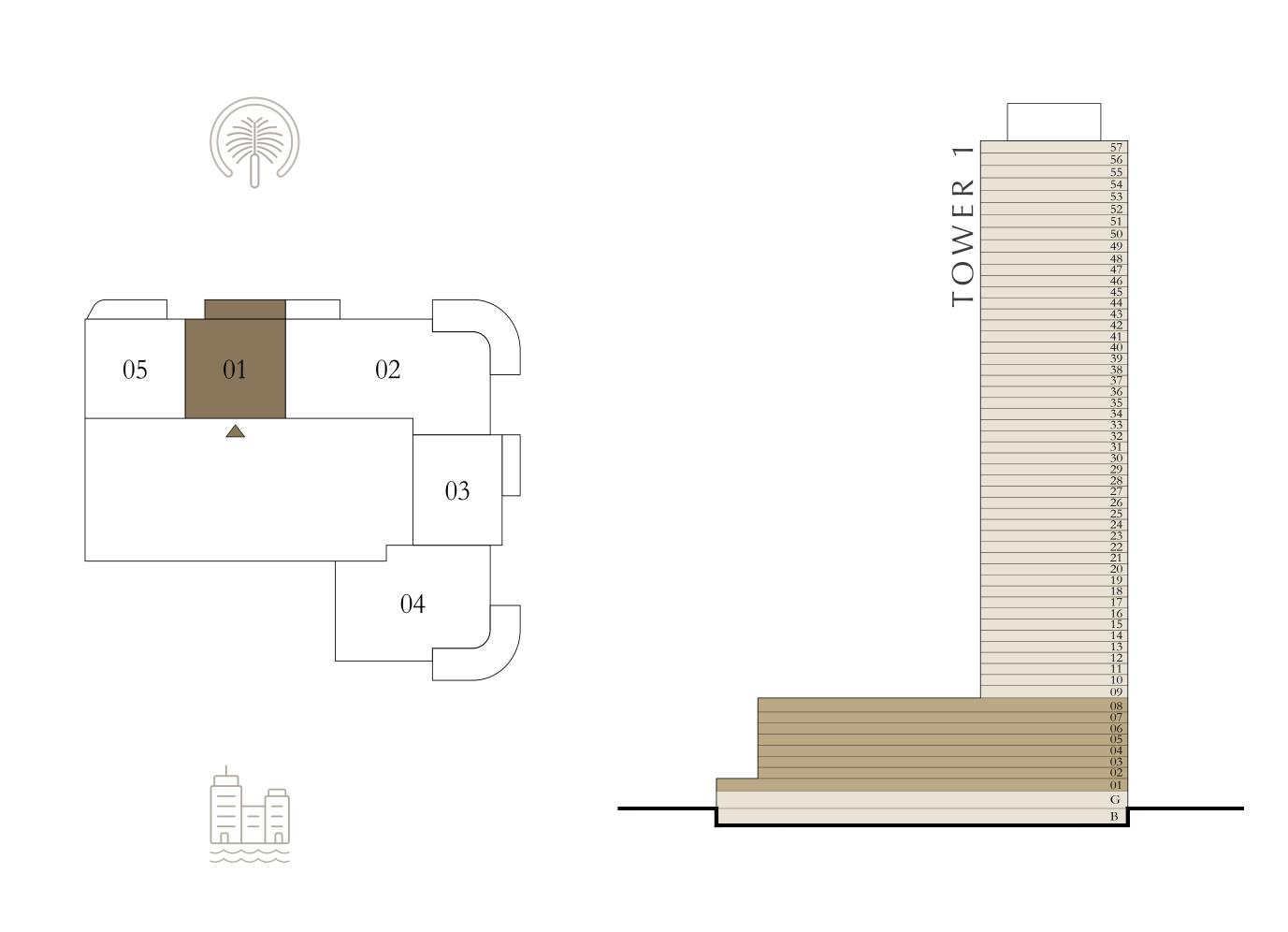
SUITE AREA	668.76 SQ.FT.	62.13 SQ.M.
BALCONY AREA	113.88 SQ.FT.	10.58 SQ.M.
TOTAL AREA	782.64 SQ.FT.	72.71 SQ.M.

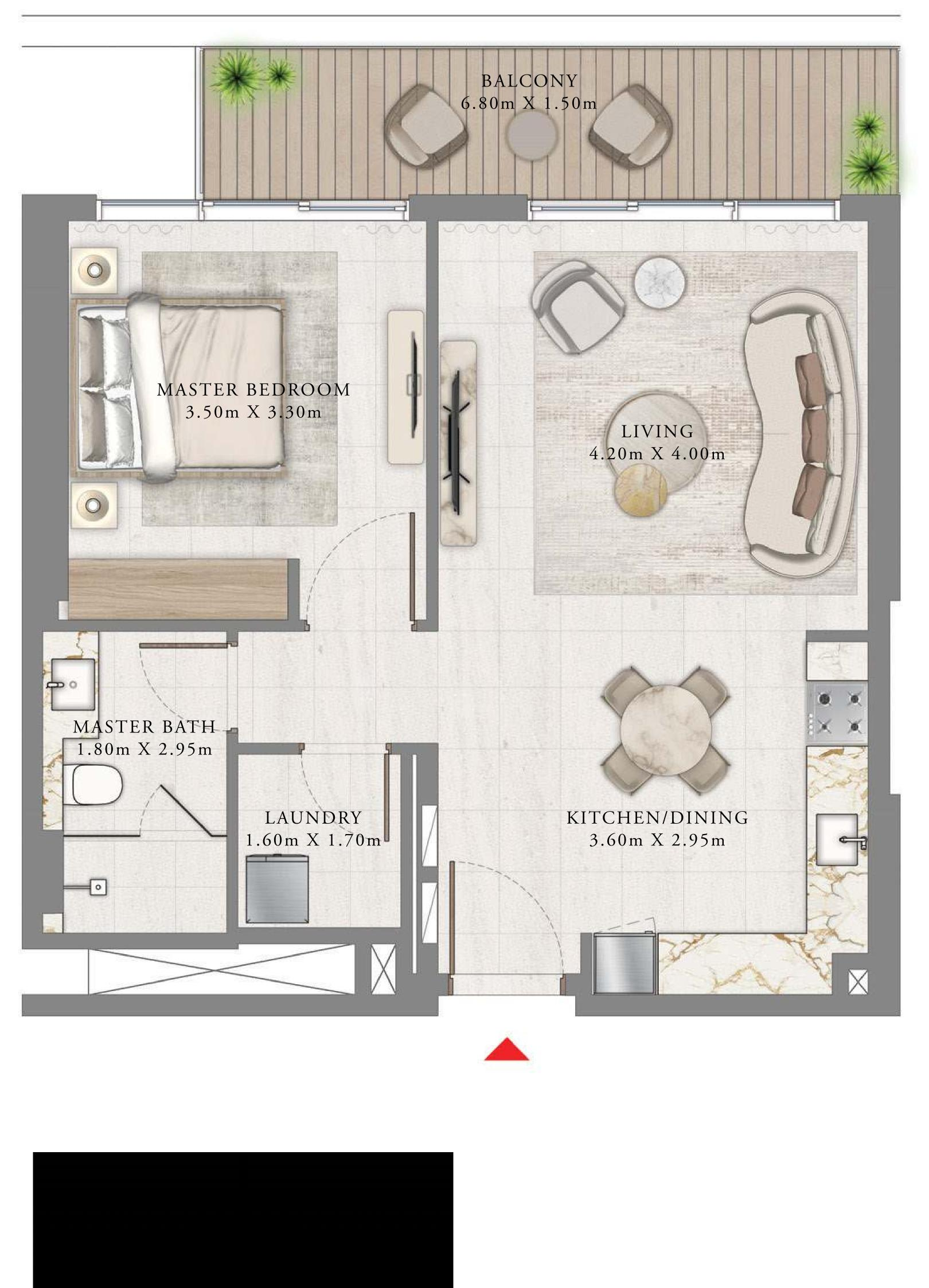
KEY PLAN LEVEL

1 - 8

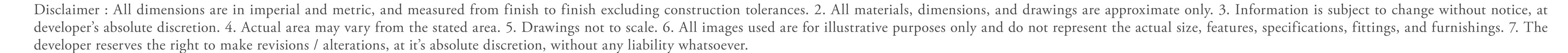














BY ADDRESS RESORTS

TOWER 1

1 BEDROOM

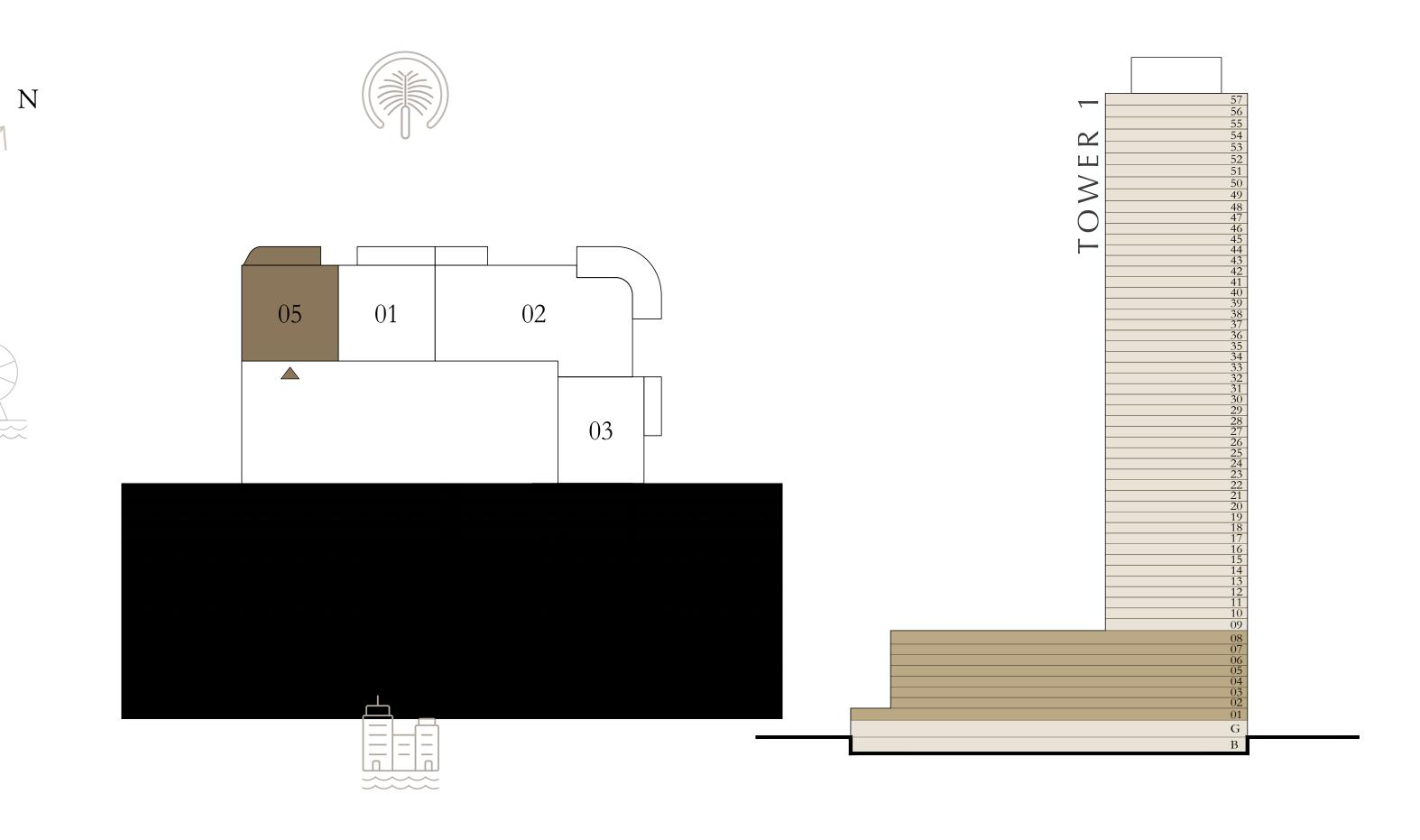
LEVEL 1-8

UNIT 05

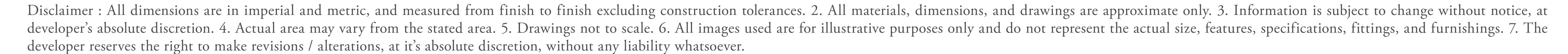
SUITE AREA	678.45 SQ.FT.	63.03 SQ.M.
BALCONY AREA	105.27 SQ.FT.	9.78 SQ.M.
TOTAL AREA	783.72 SQ.FT.	72.81 SQ.M.

KEY PLAN LEVEL

KEY SECTION









BY ADDRESS RESORTS

TOWER 1

2 BEDROOM

LEVEL 10-24

UNIT 04

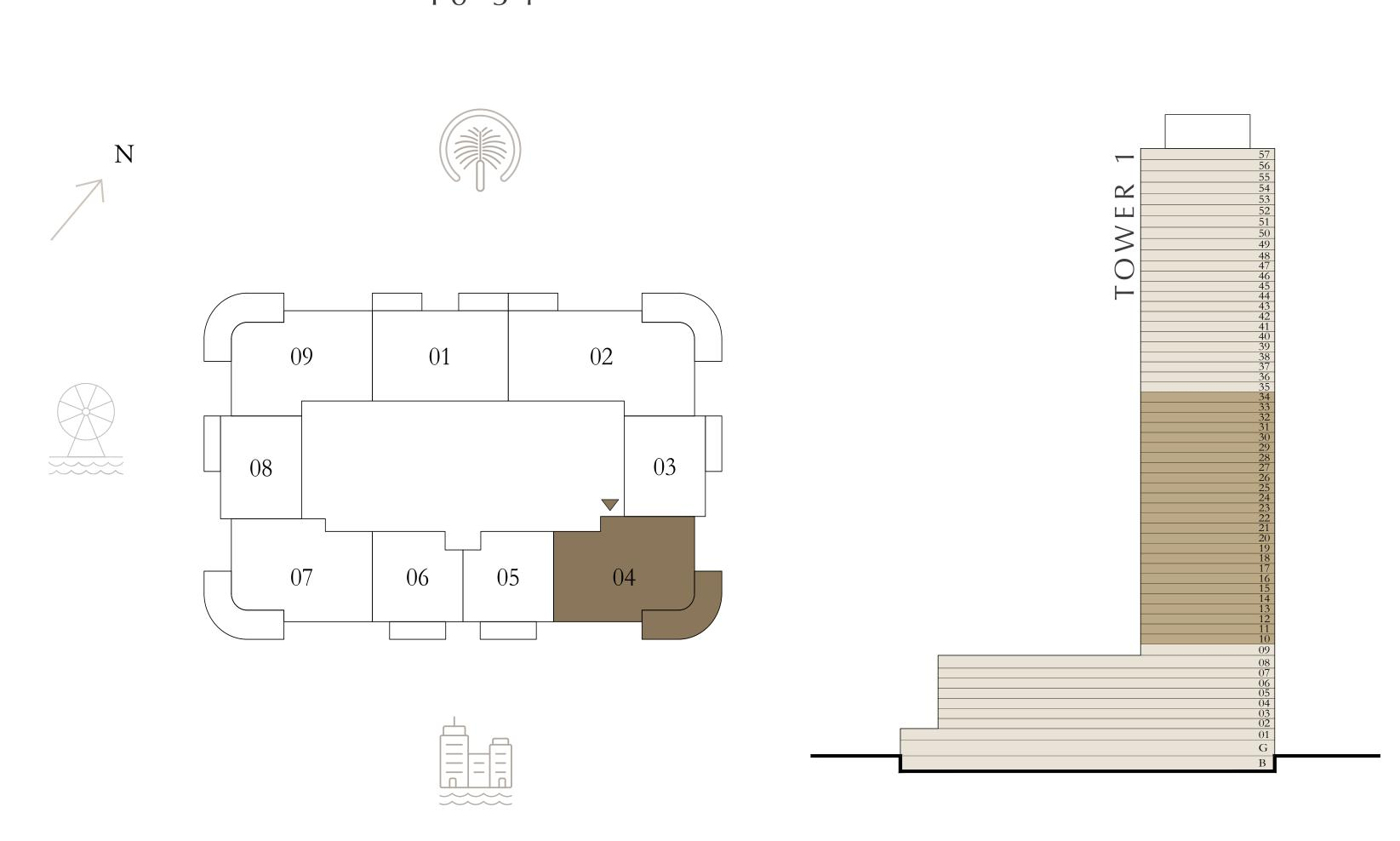
SUITE AREA	1117.62 SQ.FT.	103.83 SQ.M.
BALCONY AREA	262.53 SQ.FT.	24.39 SQ.M.
TOTAL AREA	1380.15 SQ.FT.	128.22 SQ.M.

LEVEL 25-34	UNIT 04

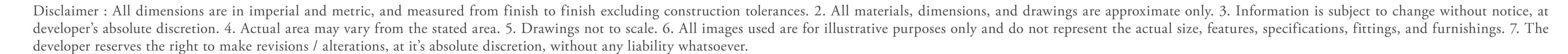
SUITE AREA	1118.26 SQ.FT.	103.89 SQ.M.
BALCONY AREA	263.50 SQ.FT.	24.48 SQ.M.
TOTAL AREA	1381.76 SQ.FT.	128.37 SQ.M.

KEY PLAN LEVEL

KEY SECTION









BY ADDRESS RESORTS

TOWER 1

2 BEDROOM

LEVEL 10-24

UNIT 09

SUITE AREA	1096.09 SQ.FT.	101.83 SQ.M.
BALCONY AREA	262.53 SQ.FT.	24.39 SQ.M.
TOTAL AREA	1358.62 SQ.FT.	126.22 SQ.M.

LEVEL 25-34 UNIT 0)9
--------------------	----

096.52 SQ.FT.	101.87 SQ.N

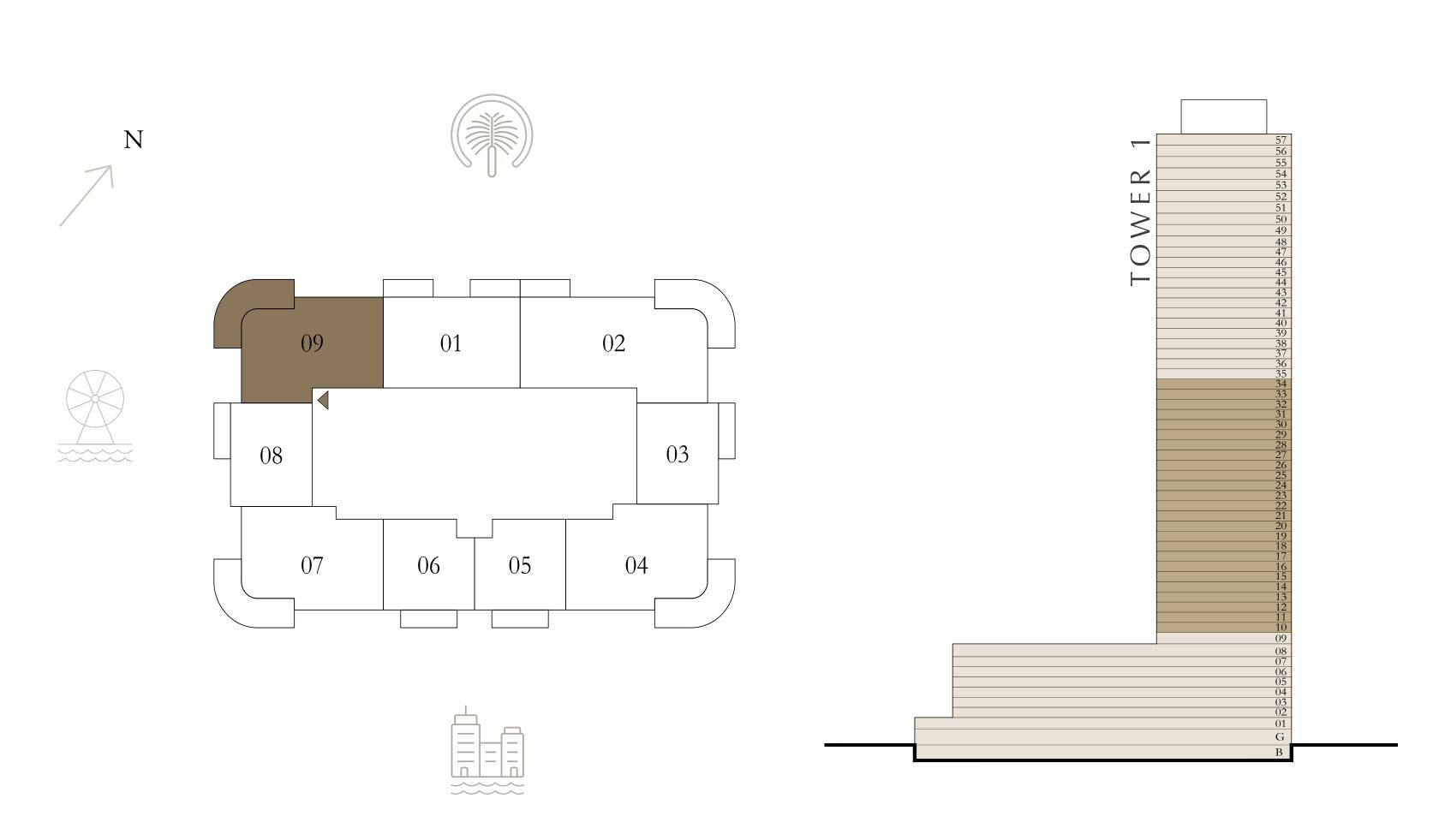
BALCONY AREA 263.50 SQ.FT. 24.48 SQ.M.

TOTAL AREA 1360.02 SQ.FT. 126.35 SQ.M.

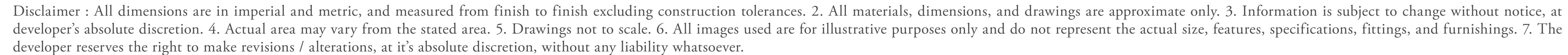
KEY PLAN LEVEL

SUITE AREA

KEY SECTION









BY ADDRESS RESORTS

TOWER 1

2 BEDROOM

LEVEL 35

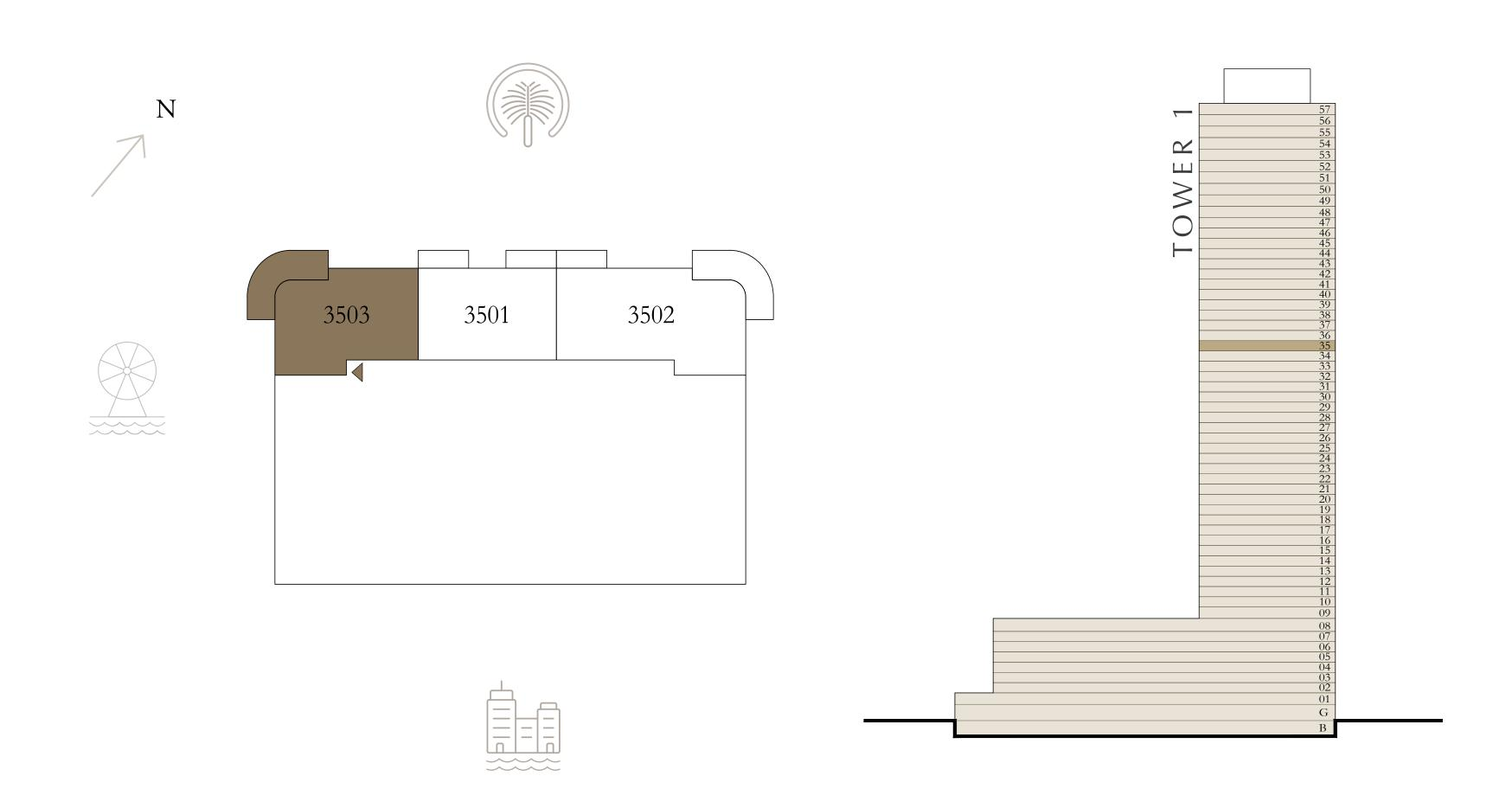
UNIT 03

SUITE AREA	1096.52 SQ.FT.	101.87 SQ.M.
BALCONY AREA	263.50 SQ.FT.	24.48 SQ.M.
TOTAL AREA	1360.02 SQ.FT.	126.35 SQ.M.

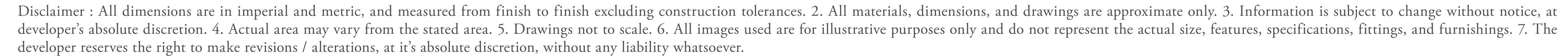
KEY PLAN LEVEL

KEY SECTION

3 5









BY ADDRESS RESORTS

TOWER 1

2 BEDROOM

LEVEL 1-8

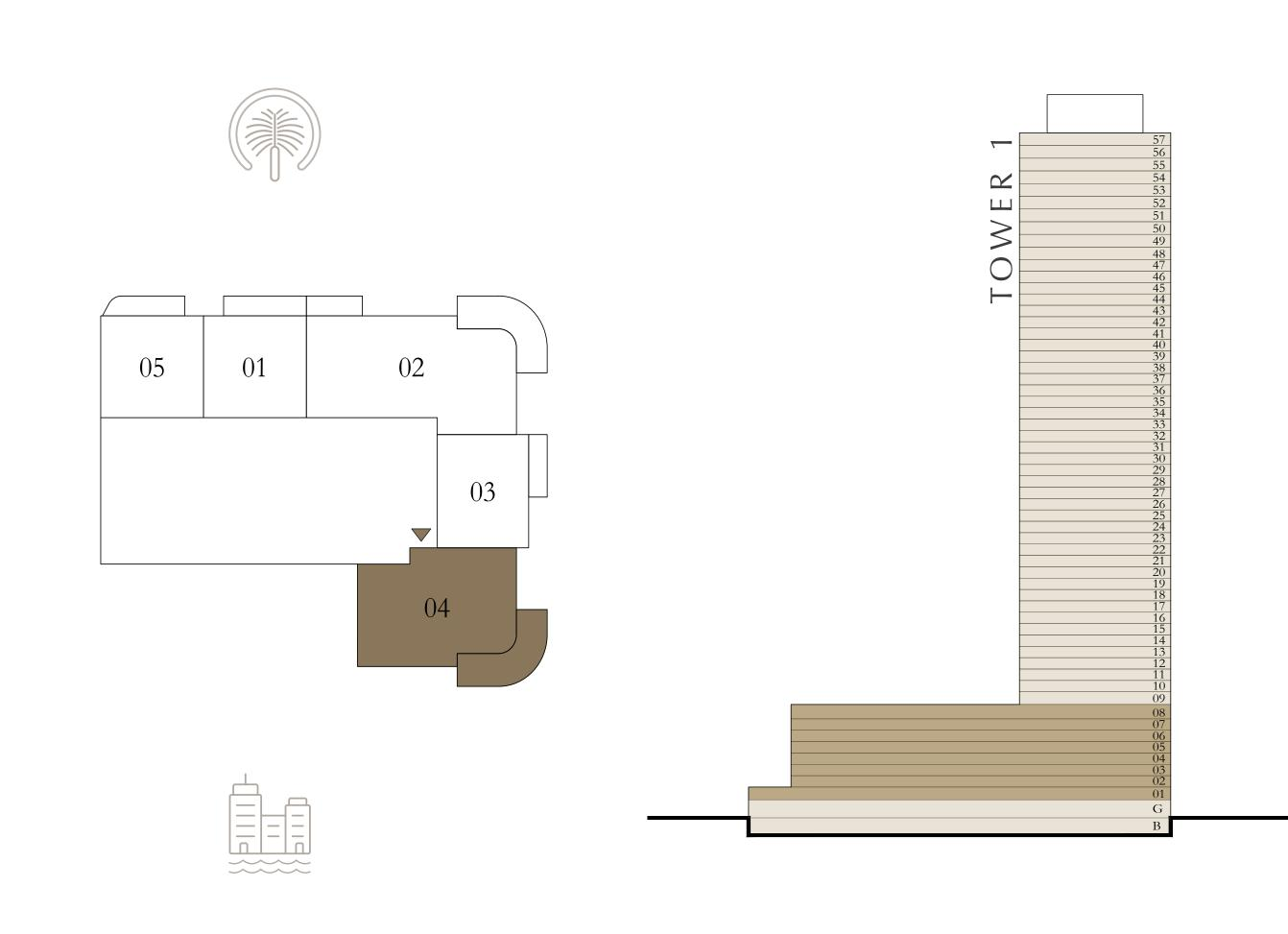
UNIT 04

SUITE AREA	1120.85 SQ.FT.	104.13 SQ.M.
BALCONY AREA	261.78 SQ.FT.	24.32 SQ.M.
TOTAL AREA	1382.63 SQ.FT.	128.45 SQ.M.

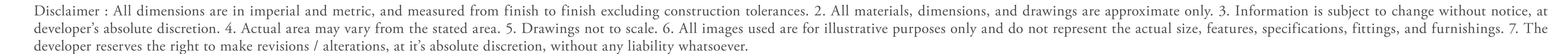
KEY PLAN LEVEL

1 - 8











BY ADDRESS RESORTS

TOWER 1

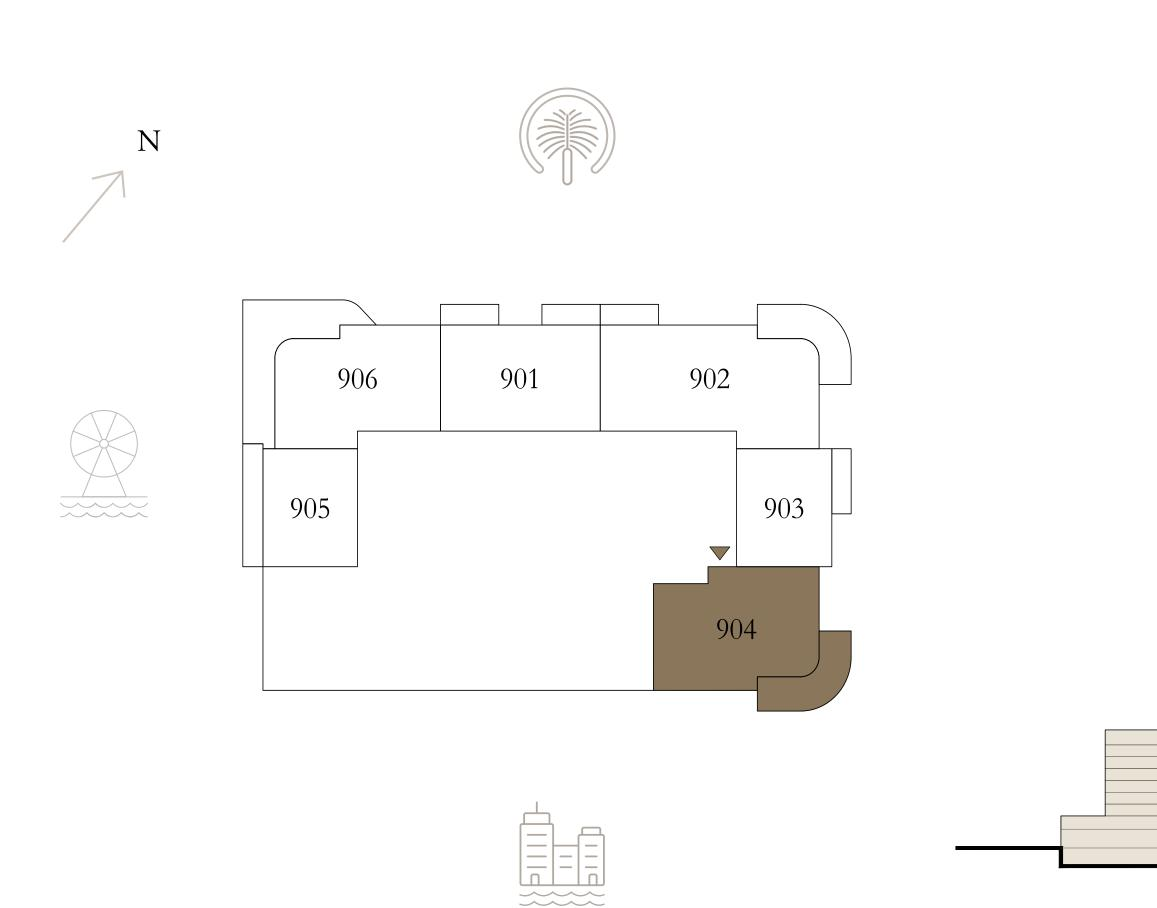
2 BEDROOM

LEVEL 9


UNIT 04

SUITE AREA	1117.62 SQ.FT.	103.83 SQ.M.
BALCONY AREA	262.53 SQ.FT.	24.39 SQ.M.
TOTAL AREA	1380.15 SQ.FT.	128.22 SQ.M.

KEY PLAN LEVEL









BY ADDRESS RESORTS

TOWER 1

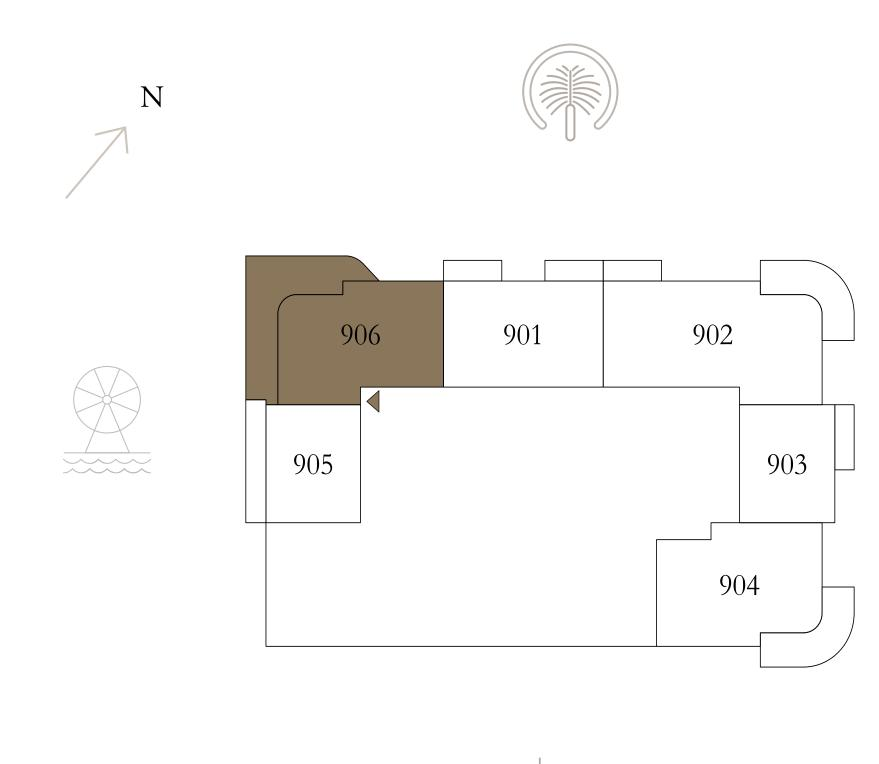
2 BEDROOM


LEVEL 9

UNIT 06

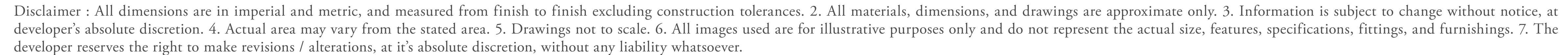
SUITE AREA	1095.44 SQ.FT.	101.77 SQ.M.
BALCONY AREA	492.77 SQ.FT.	45.78 SQ.M.
TOTAL AREA	1588.21 SQ.FT.	147.55 SQ.M.

KEY PLAN LEVEL











BY ADDRESS RESORTS

TOWER 1

2 BEDROOM

LEVEL 10-24

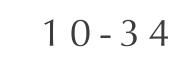
UNIT 07

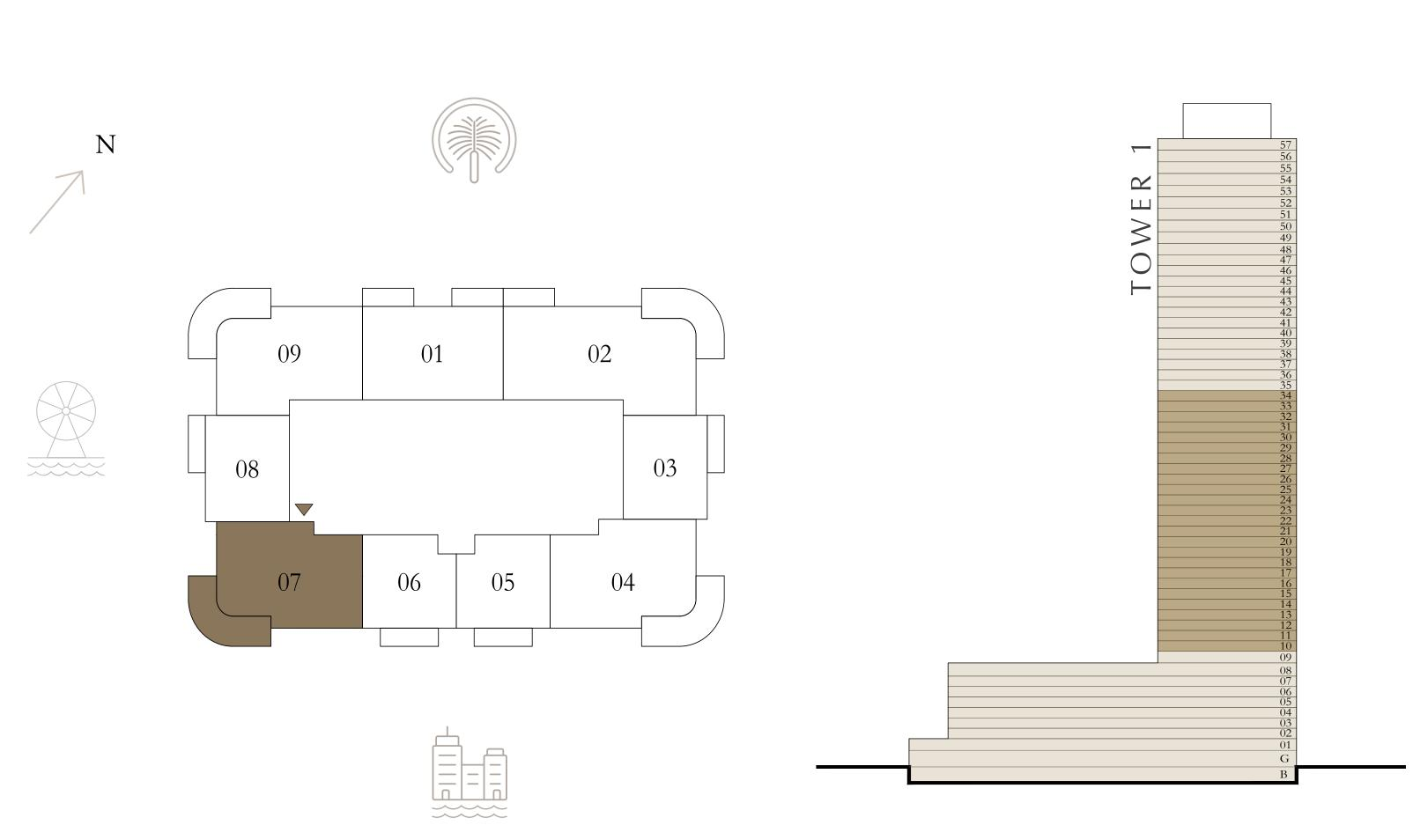
SUITE AREA	1117.62 SQ.FT.	103.83 SQ.M.
BALCONY AREA	262.53 SQ.FT.	24.39 SQ.M.
TOTAL AREA	1380.15 SQ.FT.	128.22 SQ.M.

LEVEL	25-34	UNI	Τ


SUITE AREA	1118.26 SQ.FT.	103.89 SQ.M.
BALCONY AREA	263.50 SQ.FT.	24.48 SQ.M.
TOTAL AREA	1381.76 SQ.FT.	128.37 SQ.M.

KEY PLAN LEVEL











BY ADDRESS RESORTS

TOWER 1

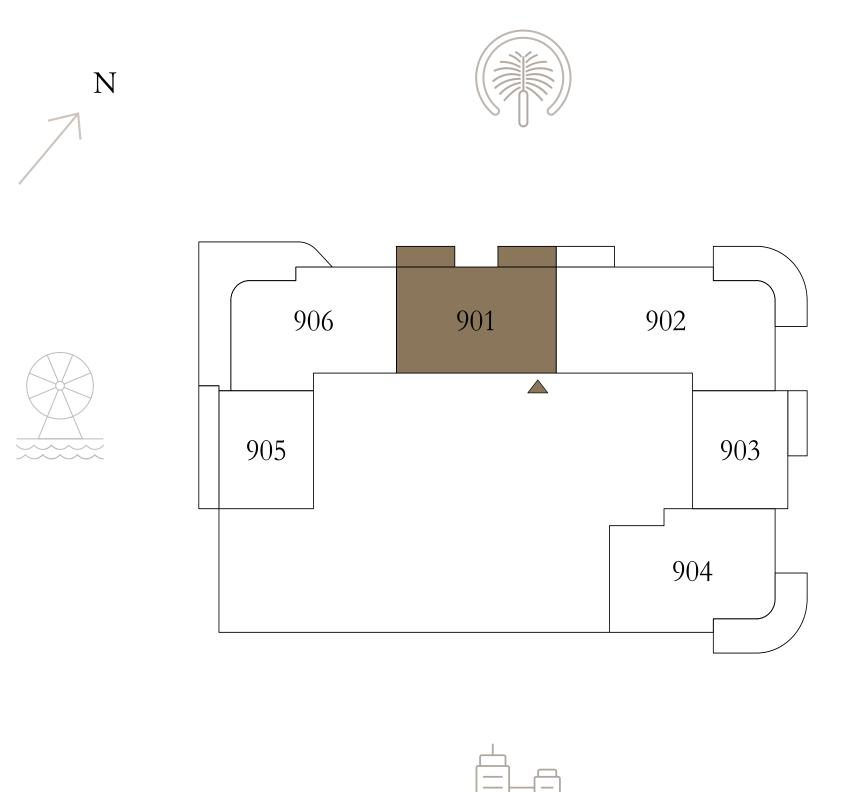
2 BEDROOM

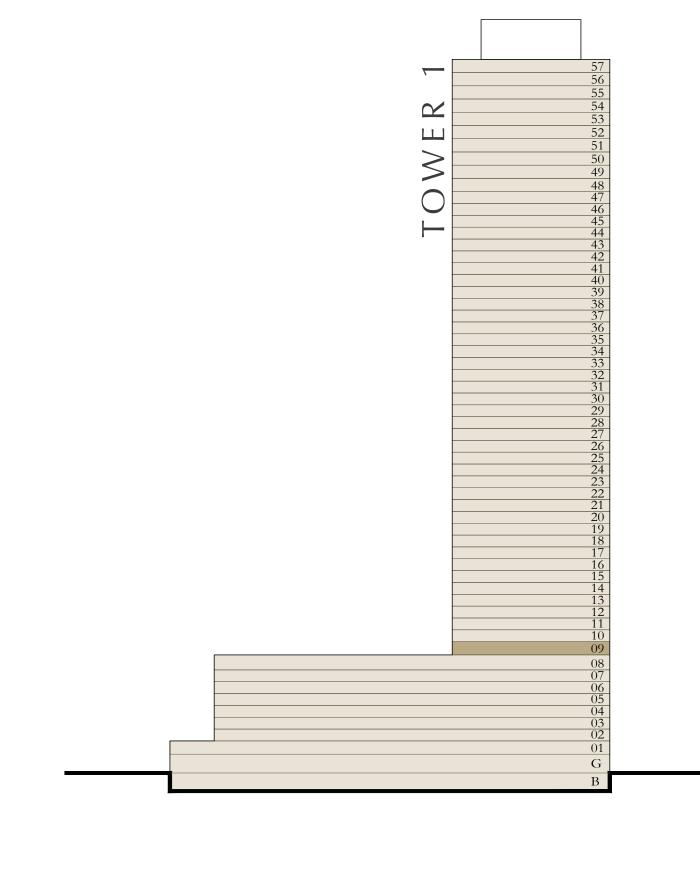
LEVEL 9

UNIT 01

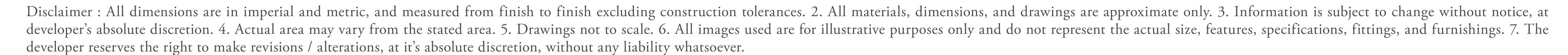
SUI	TE AREA	1012.56 SQ.FT.	94.07 SQ.M.
BALC	ONY AREA	152.63 SQ.FT.	14.18 SQ.M.
TOT	AL AREA	1165.19 SQ.FT.	108.25 SQ.M.

KEY PLAN LEVEL











BY ADDRESS RESORTS

TOWER 1

2 BEDROOM

LEVEL 10-24 UNIT 01

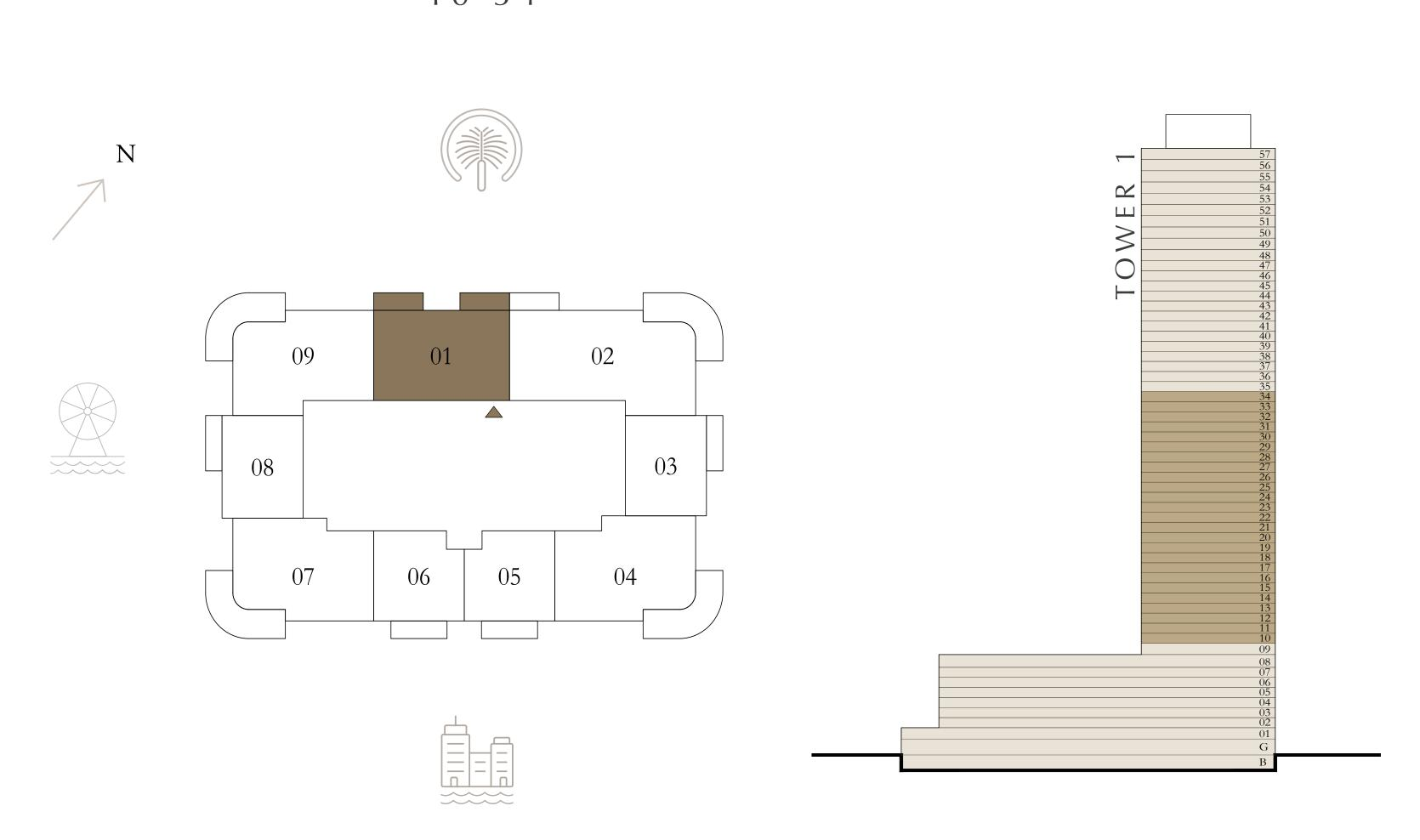
SUITE AREA	1012.56 SQ.FT.	94.07 SQ.M.
BALCONY AREA	152.63 SQ.FT.	14.18 SQ.M.
TOTAL AREA	1165.19 SQ.FT.	108.25 SQ.M.

LEVEL 25-34	UNIT 01


SUITE AREA	1014.61 SQ.FT.	94.26 SQ.M.
BALCONY AREA	152.63 SQ.FT.	14.18 SQ.M.
TOTAL AREA	1167.24 SQ.FT.	108.44 SQ.M.

KEY PLAN LEVEL

KEY SECTION









BY ADDRESS RESORTS

TOWER 1

2 BEDROOM

LEVEL 35

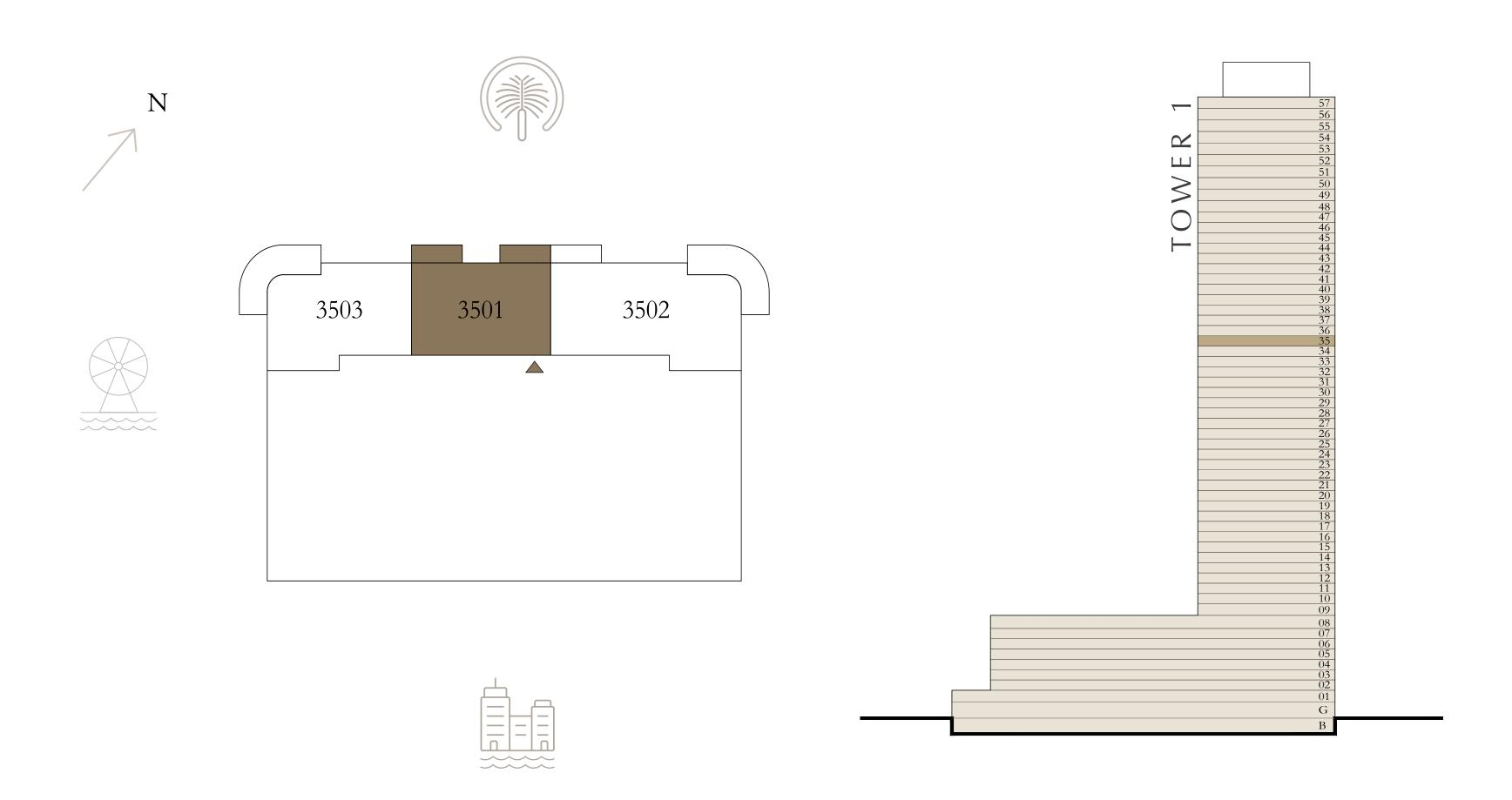
UNIT 01

SUITE AREA	1014.61 SQ.FT.	94.26 SQ.M.
BALCONY AREA	152.63 SQ.FT.	14.18 SQ.M.
TOTAL AREA	1167.24 SQ.FT.	108.44 SQ.M.


KEY PLAN LEVEL

KEY SECTION

3 5









BY ADDRESS RESORTS

TOWER 1

3 BEDROOM

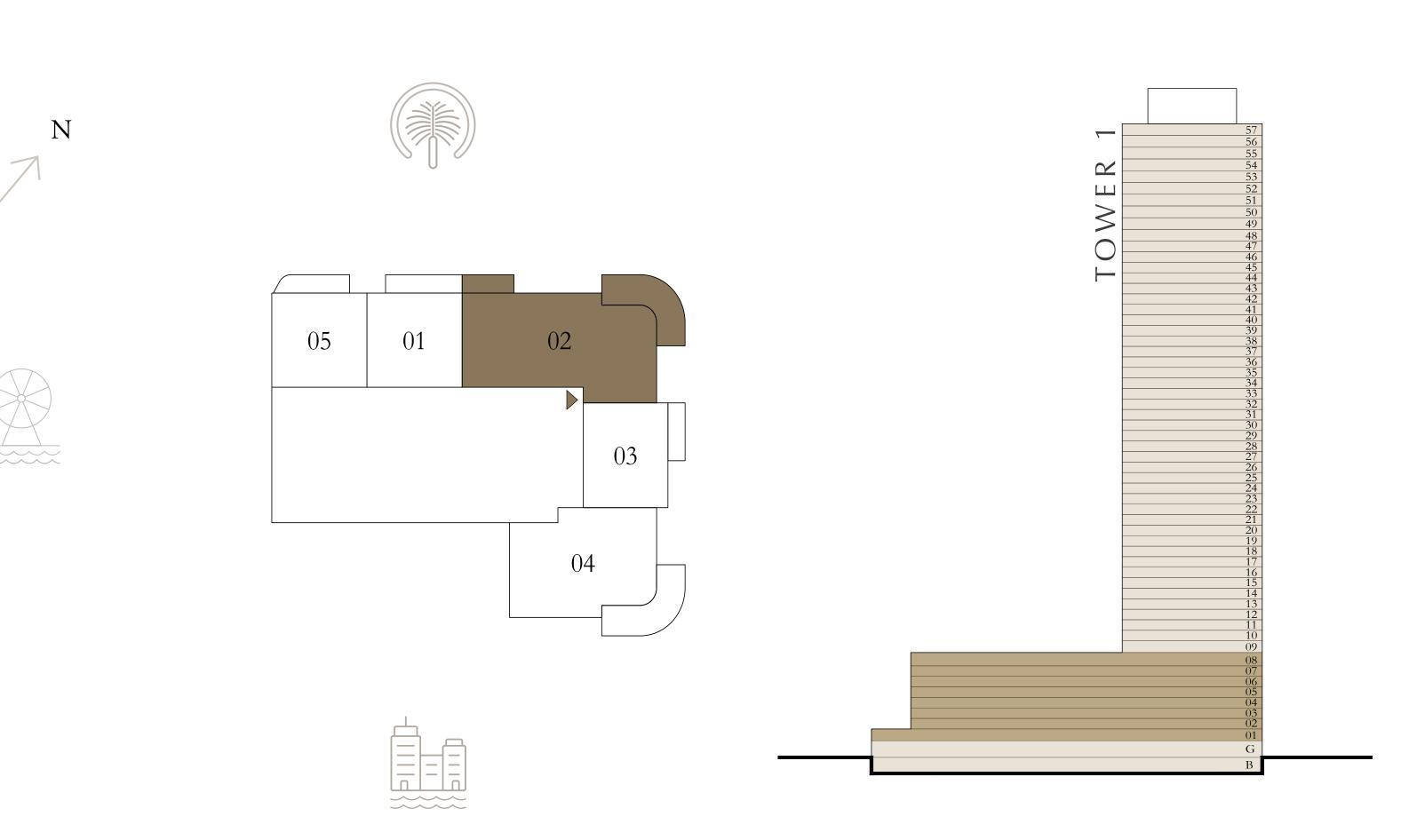
LEVEL 1-8

UNIT 02


SUITE AREA	1450.65 SQ.FT.	134.77 SQ.M.
BALCONY AREA	338.96 SQ.FT.	31.49 SQ.M.
TOTAL AREA	1789.61 SQ.FT.	166.26 SQ.M.

KEY PLAN LEVEL











BY ADDRESS RESORTS

TOWER 1

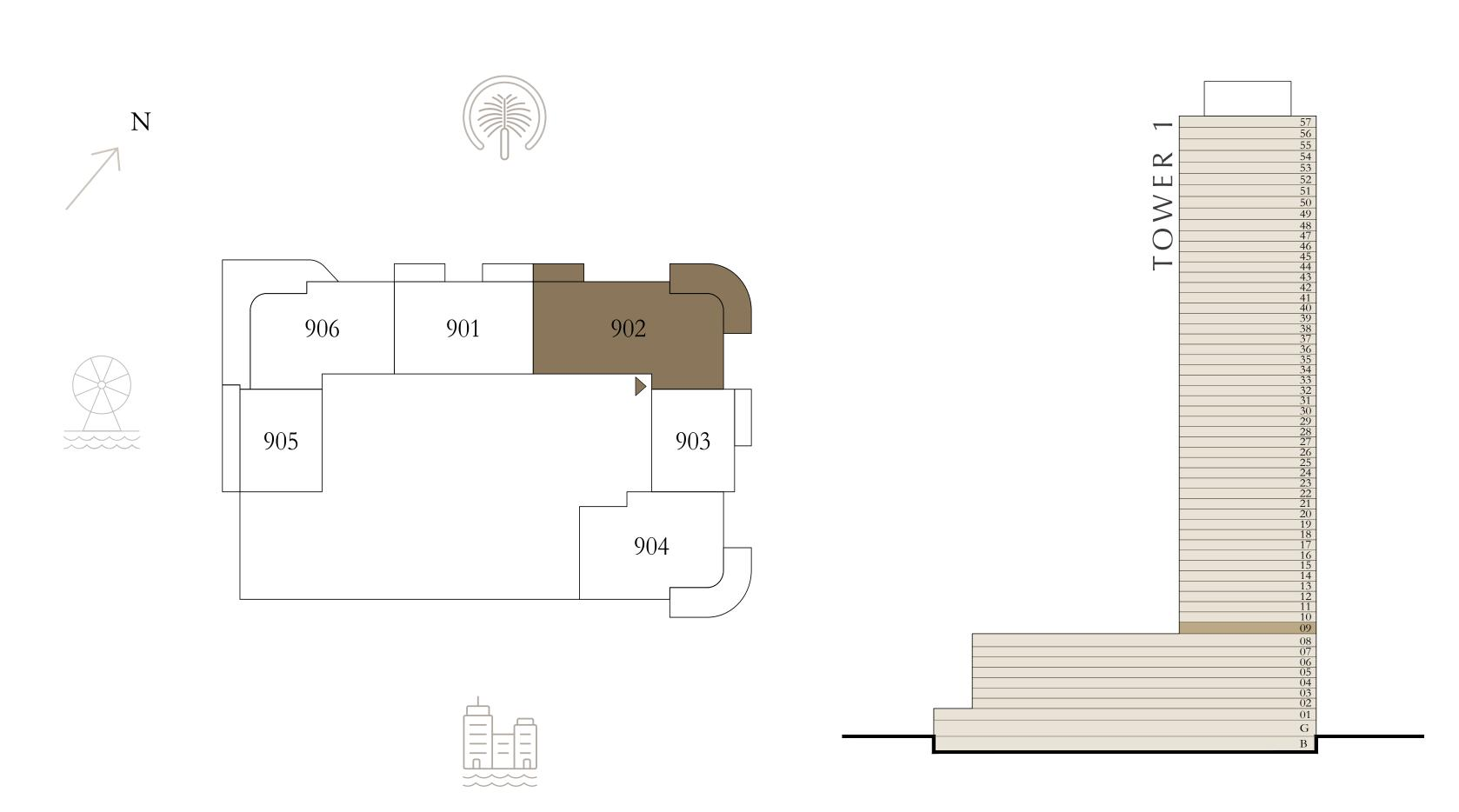
3 BEDROOM

LEVEL 9

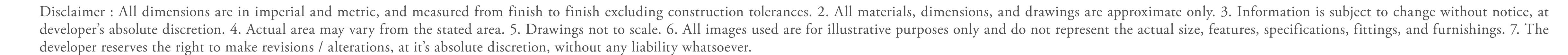
UNIT 02

SUITE AREA	1448.07 SQ.FT.	134.53 SQ.M.
BALCONY AREA	339.71 SQ.FT.	31.56 SQ.M.
TOTAL AREA	1787.78 SQ.FT.	166.09 SQ.M.

KEY PLAN LEVEL









BY ADDRESS RESORTS

TOWER 1

3 BEDROOM

LEVEL 10-24

UNIT 02

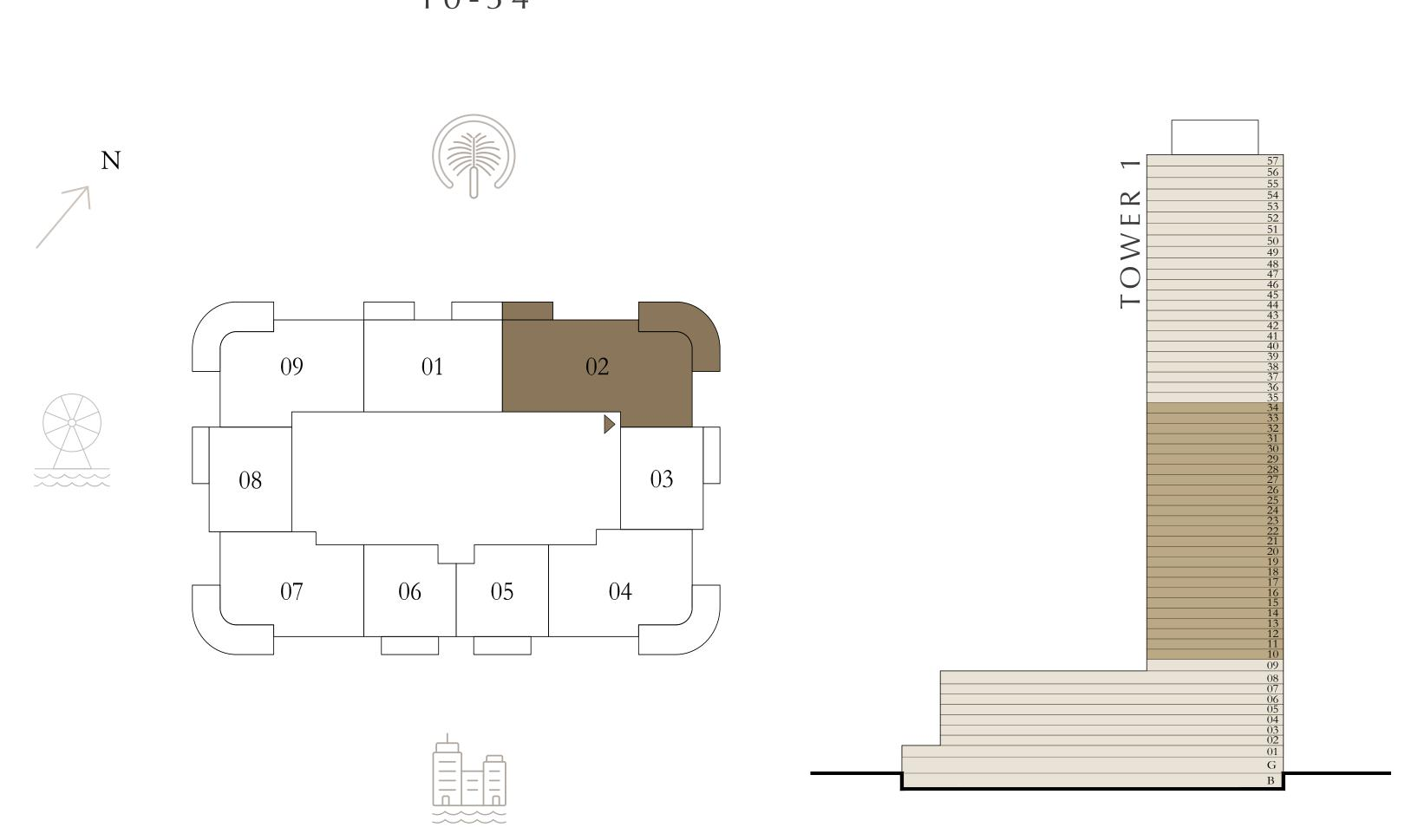
SUITE AREA	1448.07 SQ.FT.	134.53 SQ.M.
BALCONY AREA	339.71 SQ.FT.	31.56 SQ.M.
TOTAL AREA	1787.78 SQ.FT.	166.09 SQ.M.

ı	FV/FI	25-34		IJ	N	Т	
	L V L L	Z J - J 4	,	\cup			U


SUITE AREA	1446.56 SQ.FT.	134.39 SQ.M.
BALCONY AREA	340.68 SQ.FT.	31.65 SQ.M.
TOTAL AREA	1787.24 SQ.FT.	166.04 SQ.M.

KEY PLAN LEVEL

KEY SECTION









BY ADDRESS RESORTS

TOWER 1

3 BEDROOM

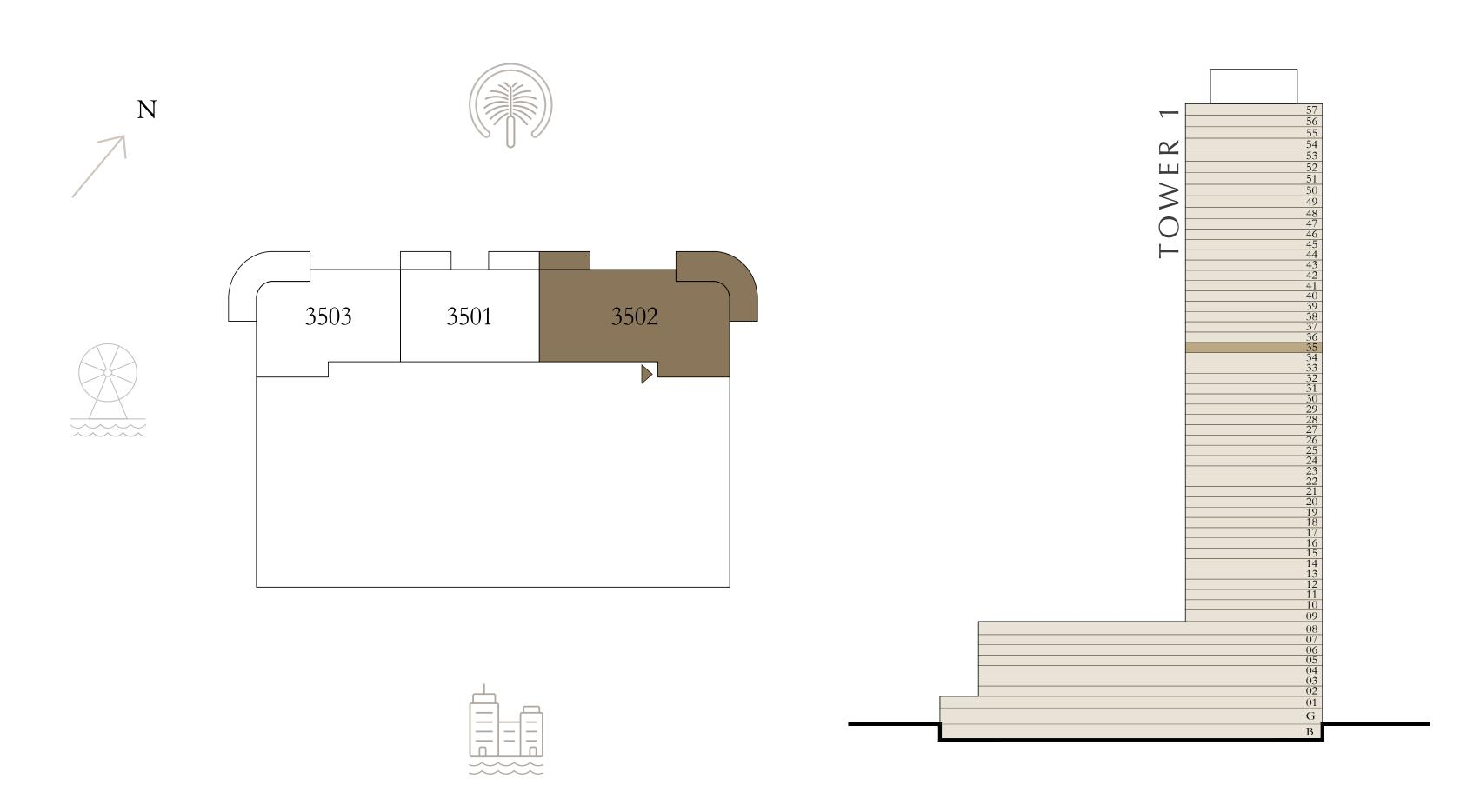
LEVEL 35

UNIT 02

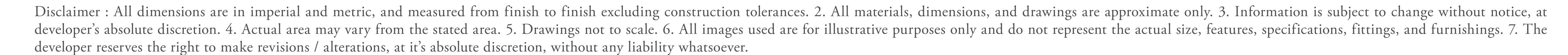
SUITE AREA	1446.56 SQ.FT.	134.39 SQ.M.
BALCONY AREA	340.68 SQ.FT.	31.65 SQ.M.
TOTAL AREA	1787.24 SQ.FT.	166.04 SQ.M.

KEY PLAN LEVEL











BY ADDRESS RESORTS

TOWER 1

3 BEDROOM

LEVEL 37-48

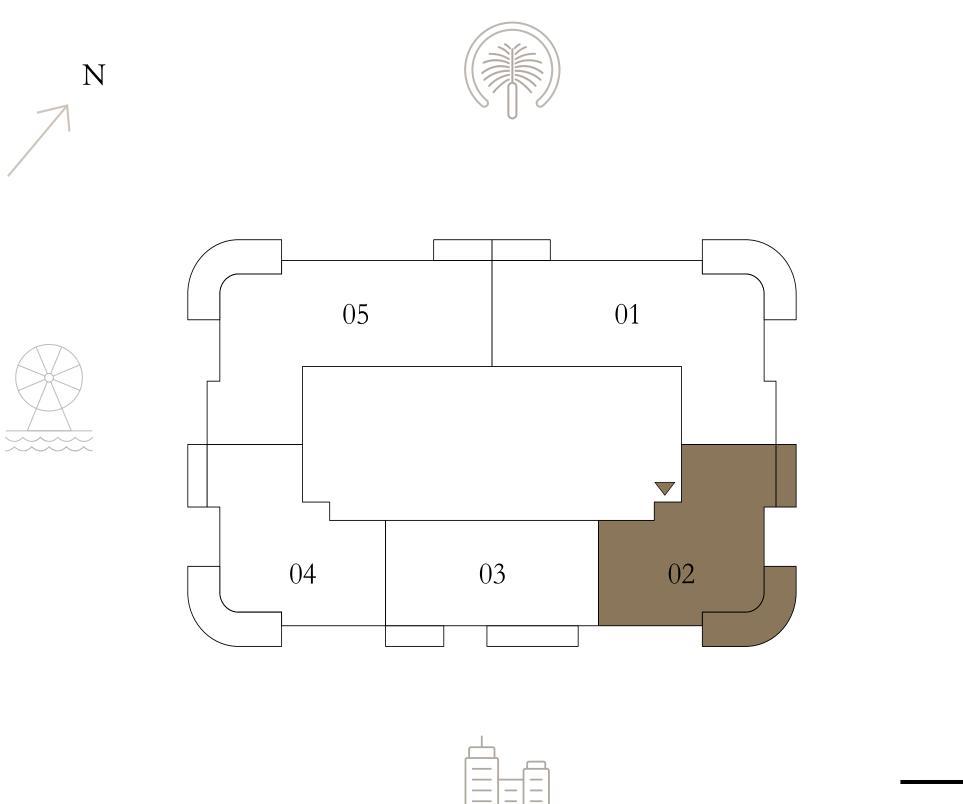
UNIT 02

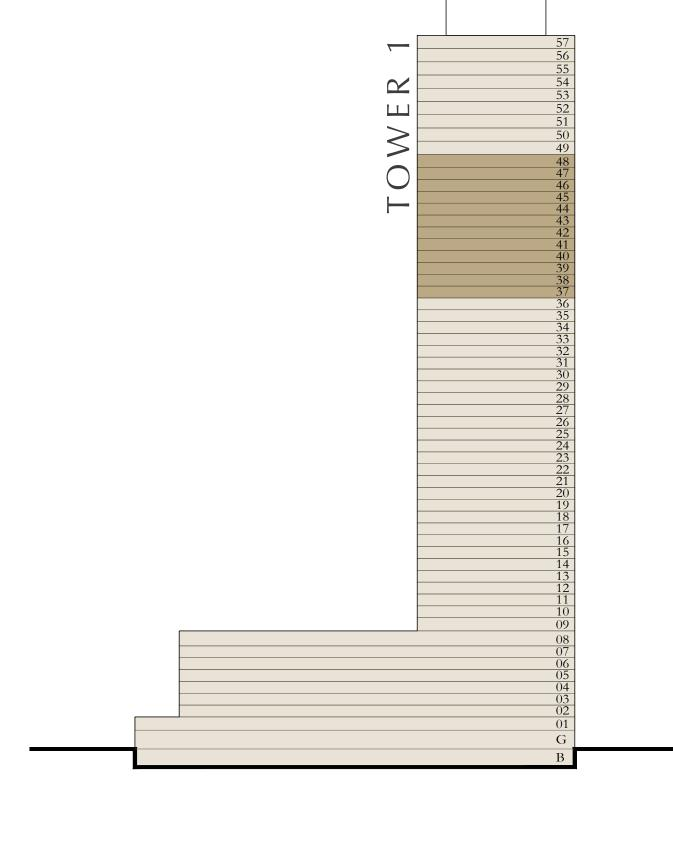
SUITE AREA	1466.91 SQ.FT.	136.28 SQ.M.
BALCONY AREA	341.97 SQ.FT.	31.77 SQ.M.
TOTAL AREA	1808.88 SQ.FT.	168.05 SQ.M.

KEY PLAN LEVEL

37-48

KEY SECTION







Disclaimer: All dimensions are in imperial and metric, and measured from finish to finish excluding construction tolerances. 2. All materials, dimensions, and drawings are approximate only. 3. Information is subject to change without notice, at developer's absolute discretion. 4. Actual area may vary from the stated area. 5. Drawings not to scale. 6. All images used are for illustrative purposes only and do not represent the actual size, features, specifications, fittings, and furnishings. 7. The developer reserves the right to make revisions / alterations, at it's absolute discretion, without any liability whatsoever.



BY ADDRESS RESORTS

TOWER 1

3 BEDROOM

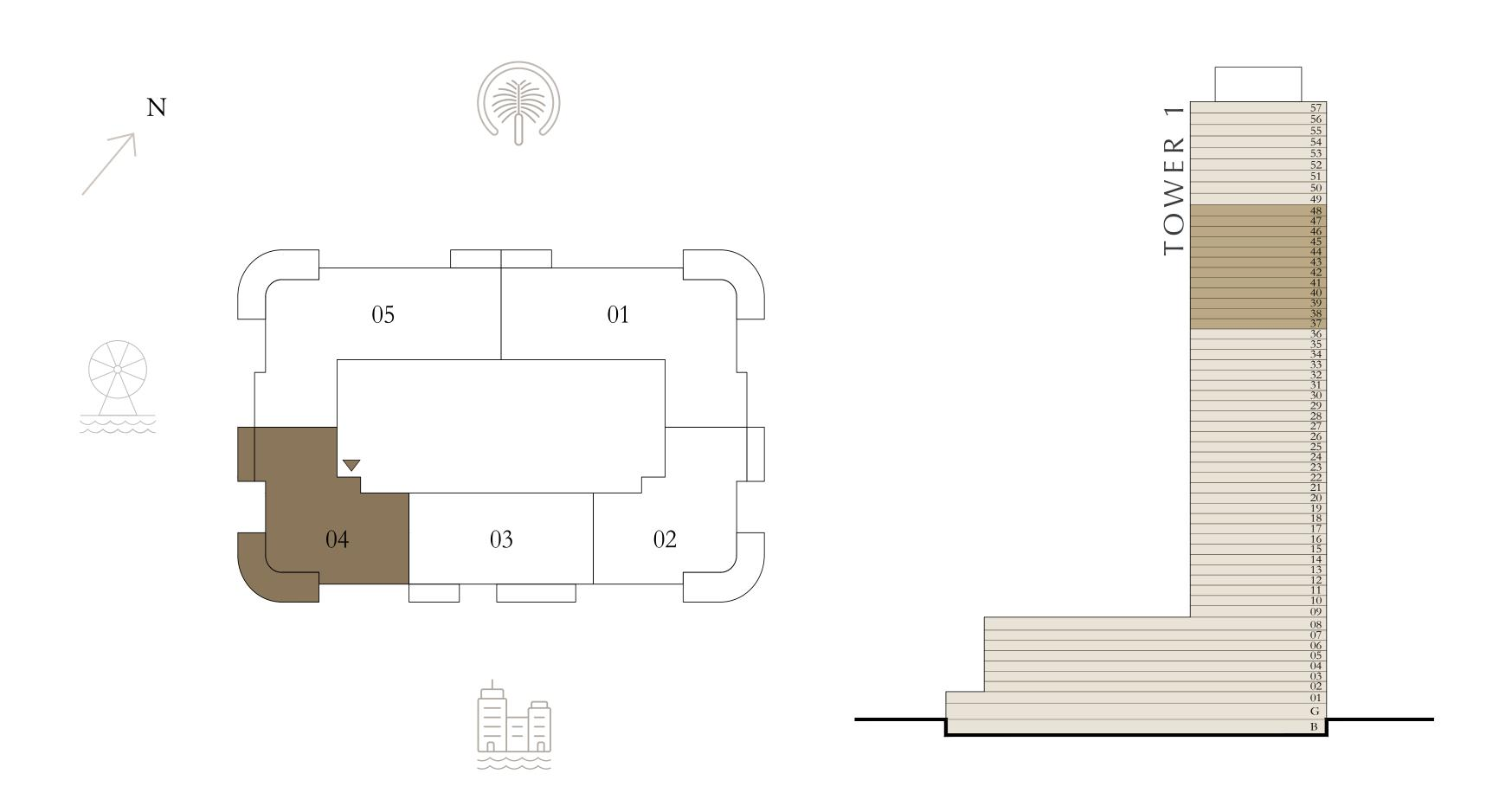
LEVEL 37-48

UNIT 04


SUITE AREA	1466.91 SQ.FT.	136.28 SQ.M.
BALCONY AREA	341.97 SQ.FT.	31.77 SQ.M.
TOTAL AREA	1808.88 SQ.FT.	168.05 SQ.M.

KEY PLAN LEVEL

KEY SECTION









BY ADDRESS RESORTS

TOWER 1

3 BEDROOM

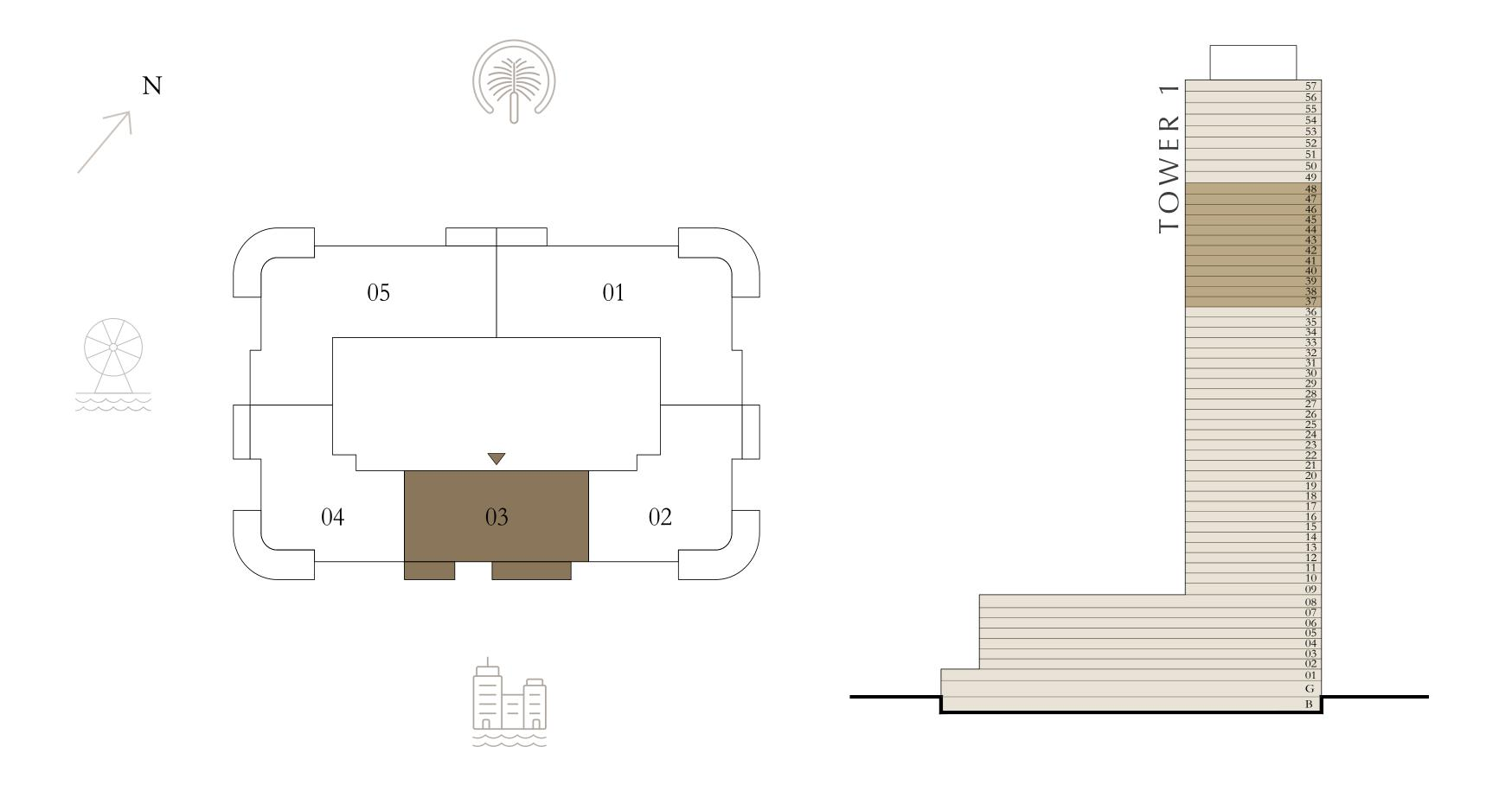
LEVEL 37-48

UNIT 03


SUITE AREA	1317.50 SQ.FT.	122.40 SQ.M.
BALCONY AREA	196.23 SQ.FT.	18.23 SQ.M.
TOTAL AREA	1513.73 SQ.FT.	140.63 SQ.M.

KEY PLAN LEVEL

KEY SECTION









BY ADDRESS RESORTS

TOWER 1

3 BEDROOM

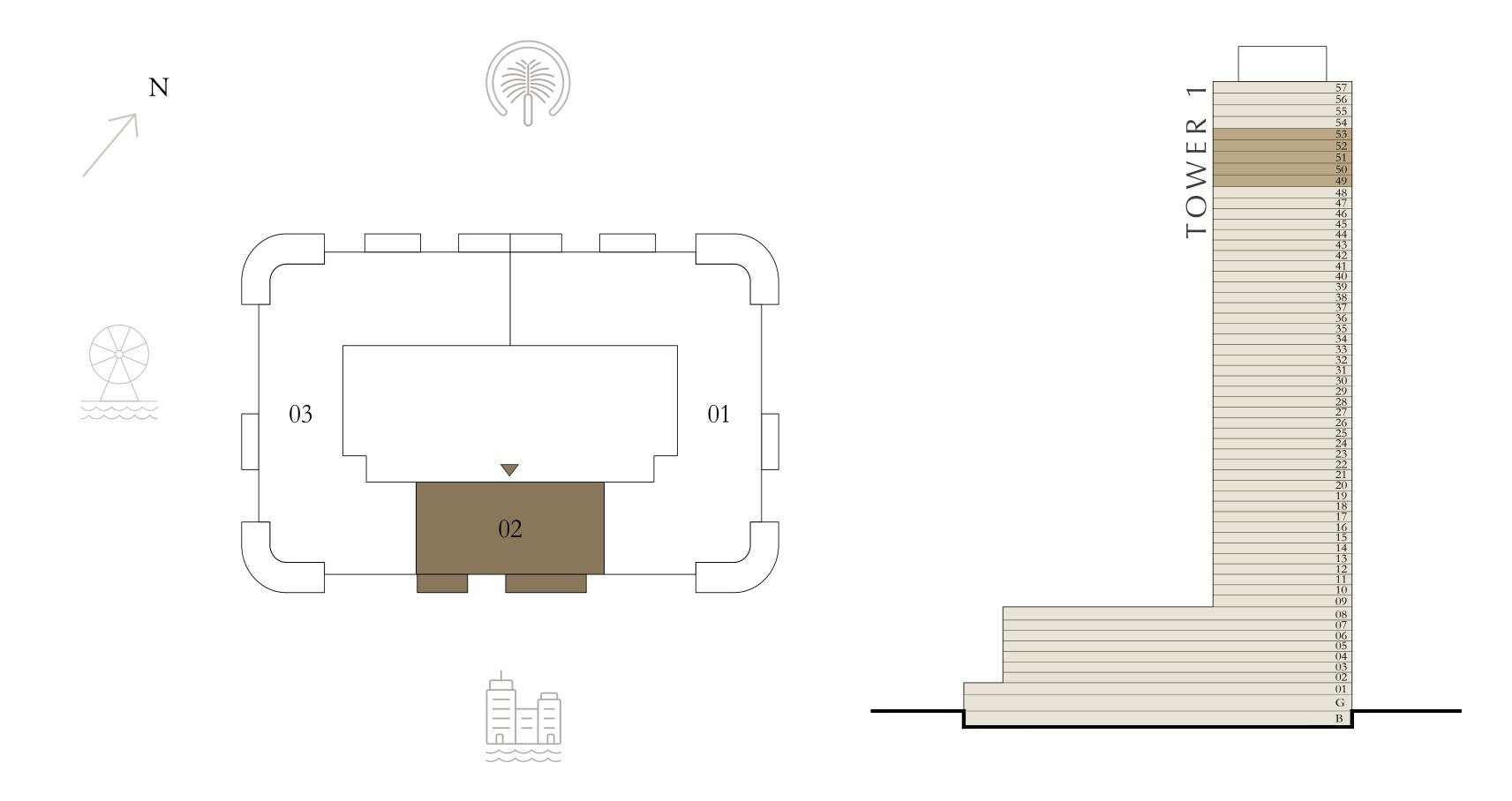
LEVEL 49-53

UNIT 02

SUITE AREA	1311.58 SQ.FT.	121.85 SQ.M.
BALCONY AREA	196.23 SQ.FT.	18.23 SQ.M.
TOTAL AREA	1507.81 SQ.FT.	140.08 SQ.M.

KEY PLAN LEVEL









BY ADDRESS RESORTS

TOWER 1

4 BEDROOM

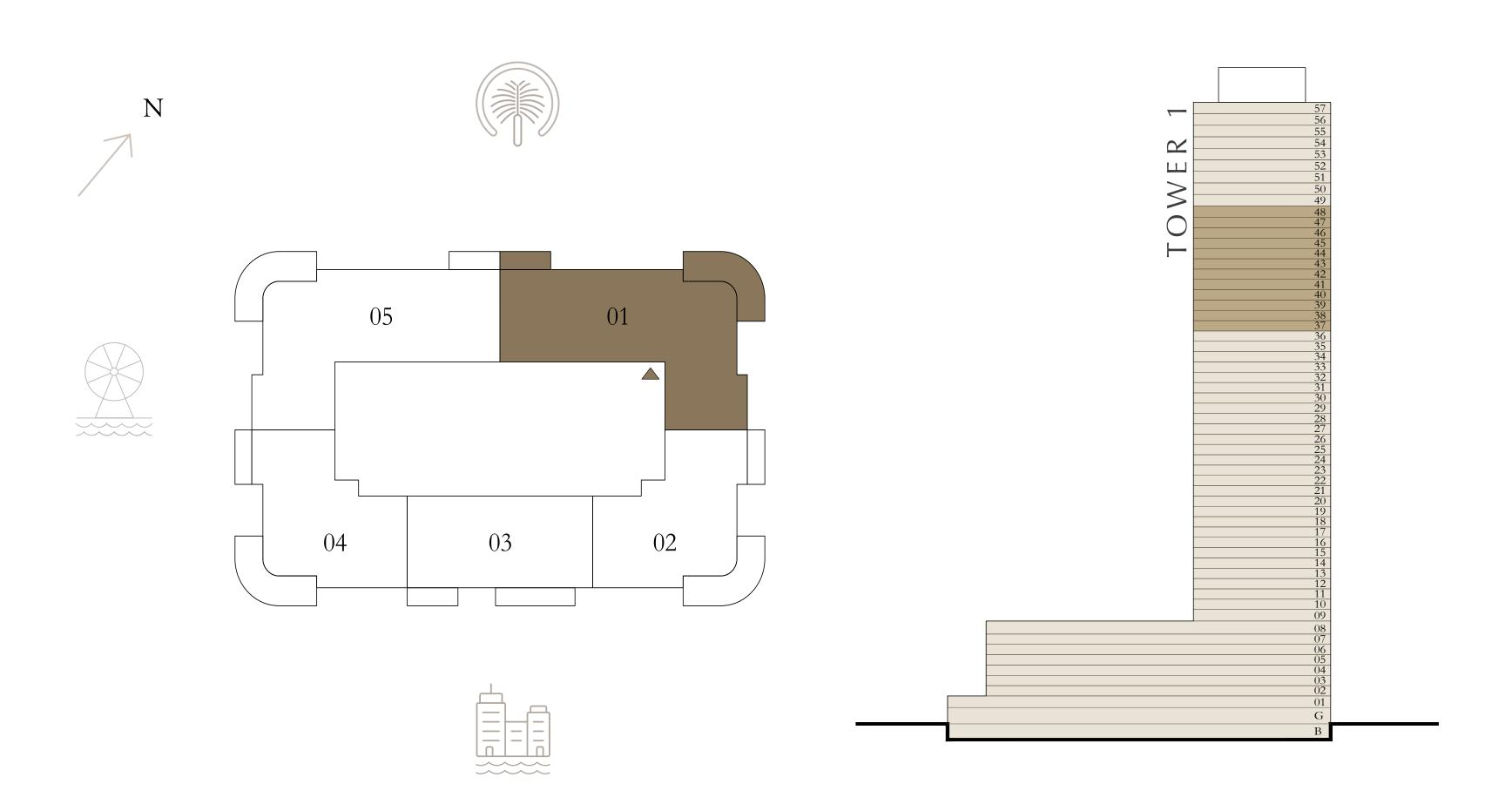
LEVEL 37-48

UNIT 01

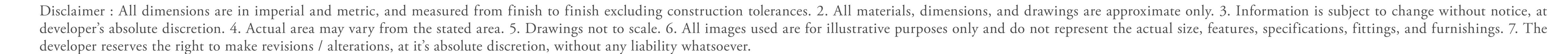
SUITE AREA	2122.75 SQ.FT.	197.21 SQ.M.
BALCONY AREA	340.89 SQ.FT.	31.67 SQ.M.
TOTAL AREA	2463.64 SQ.FT.	228.88 SQ.M.

KEY PLAN LEVEL











BY ADDRESS RESORTS

TOWER 1

4 BEDROOM

LEVEL 37-48

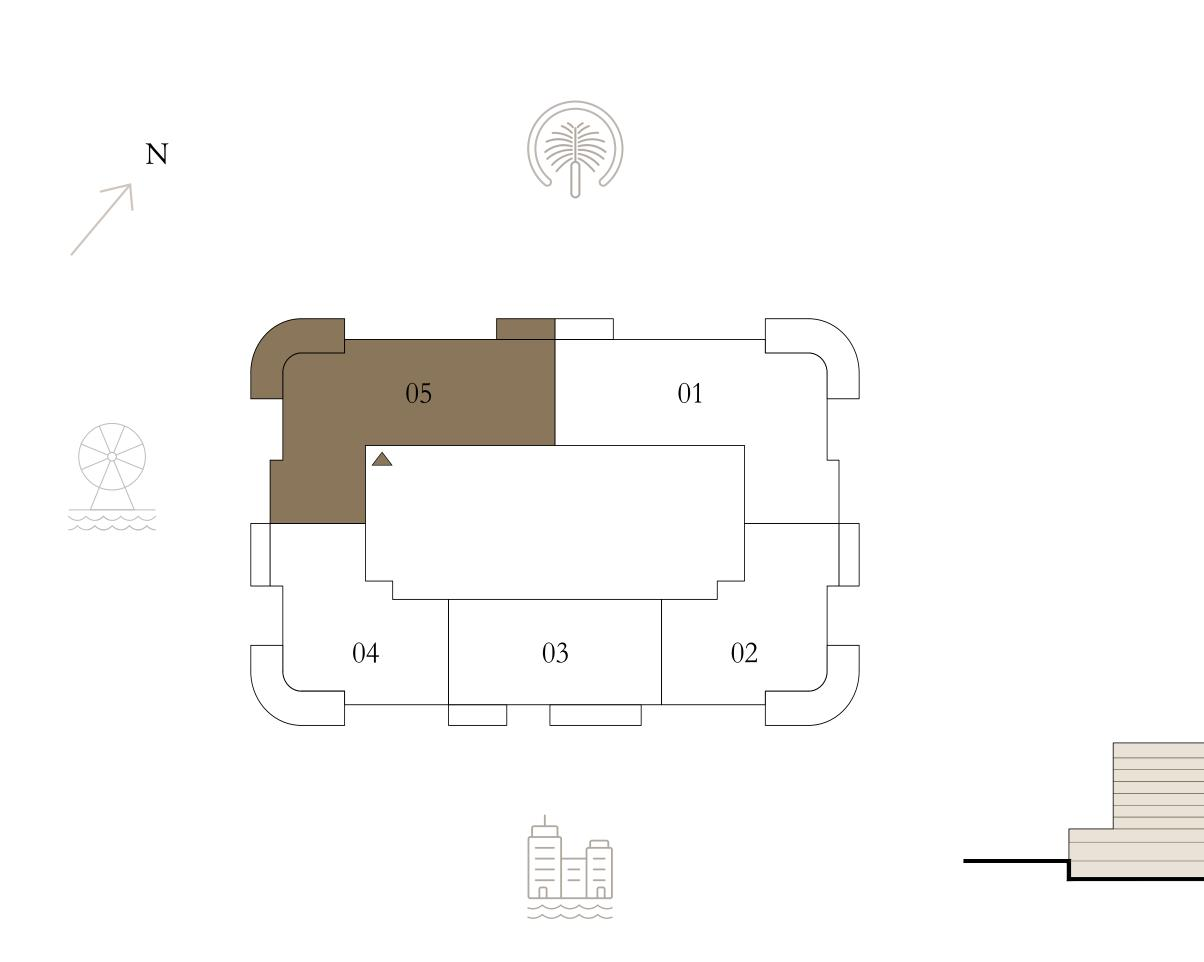
UNIT 05

	SUITE AREA	2122.75 SQ.FT.	197.21 SQ.M.	
	BALCONY AREA	340.89 SQ.FT.	31.67 SQ.M.	
-	TOTAL AREA	2463.64 SQ.FT.	228.88 SQ.M.	

KEY PLAN LEVEL

37-48

KEY SECTION





Disclaimer: All dimensions are in imperial and metric, and measured from finish to finish excluding construction tolerances. 2. All materials, dimensions, and drawings are approximate only. 3. Information is subject to change without notice, at developer's absolute discretion. 4. Actual area may vary from the stated area. 5. Drawings not to scale. 6. All images used are for illustrative purposes only and do not represent the actual size, features, specifications, fittings, and furnishings. 7. The developer reserves the right to make revisions / alterations, at it's absolute discretion, without any liability whatsoever.



BY ADDRESS RESORTS

TOWER 1

4 BEDROOM | PENTHOUSE

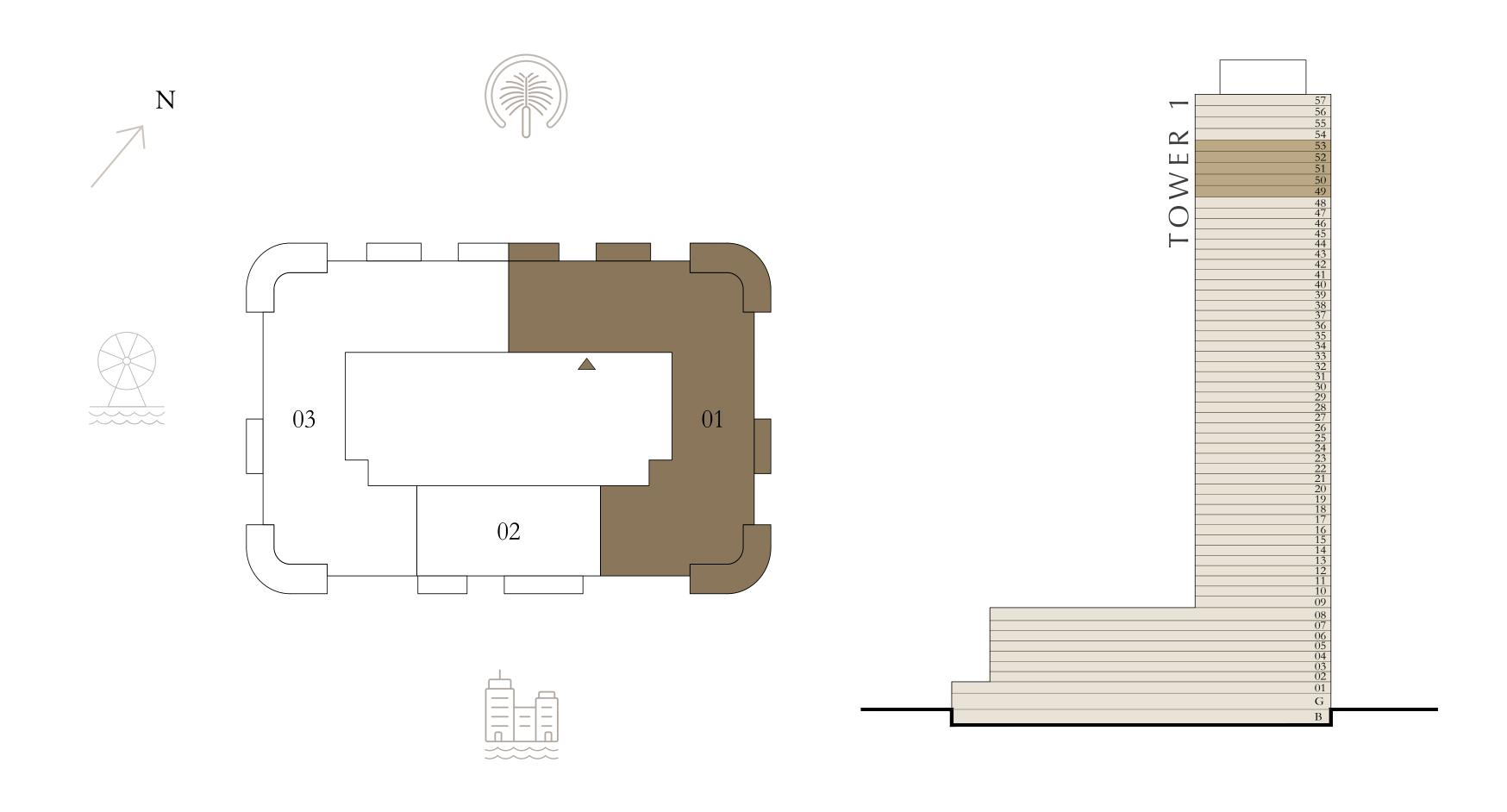
LEVEL 49-53

UNIT 01

SUITE AREA	3693.53 SQ.FT.	343.14 SQ.M.
BALCONY AREA	768.54 SQ.FT.	71.40 SQ.M.
TOTAL AREA	4462.07 SQ.FT.	414.54 SQ.M.

KEY PLAN LEVEL

KEY SECTION







BY ADDRESS RESORTS

TOWER 1

4 BEDROOM | PENTHOUSE

LEVEL 49-53

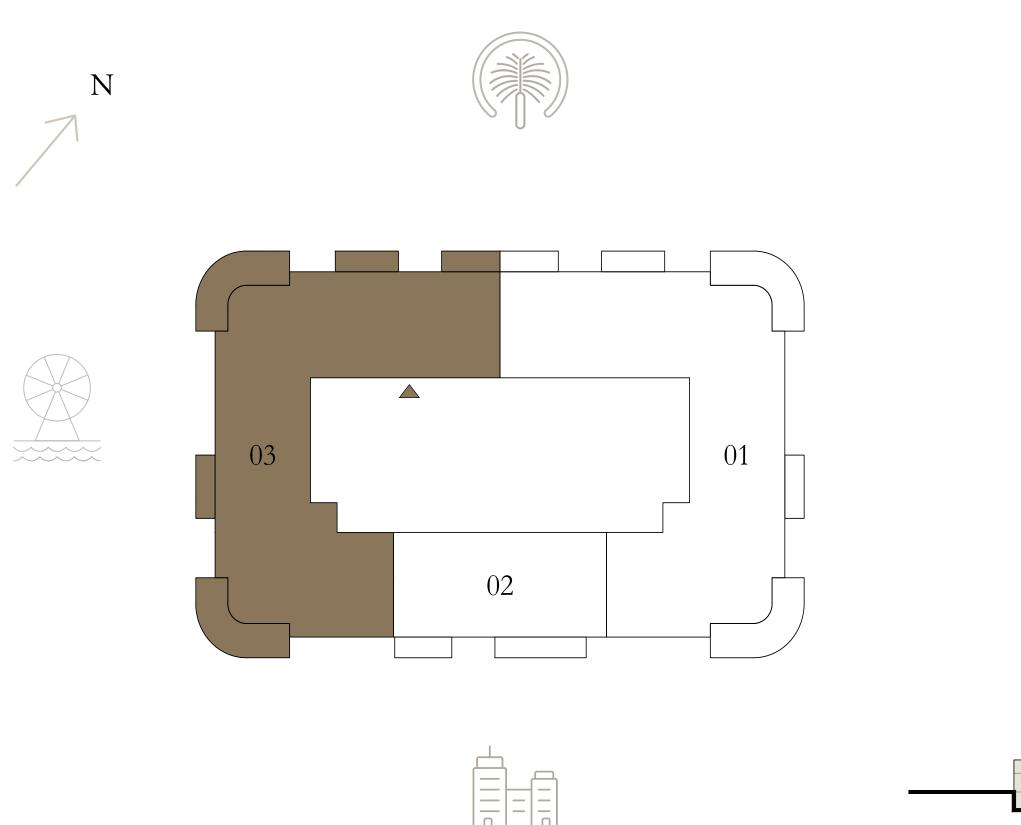
UNIT 03

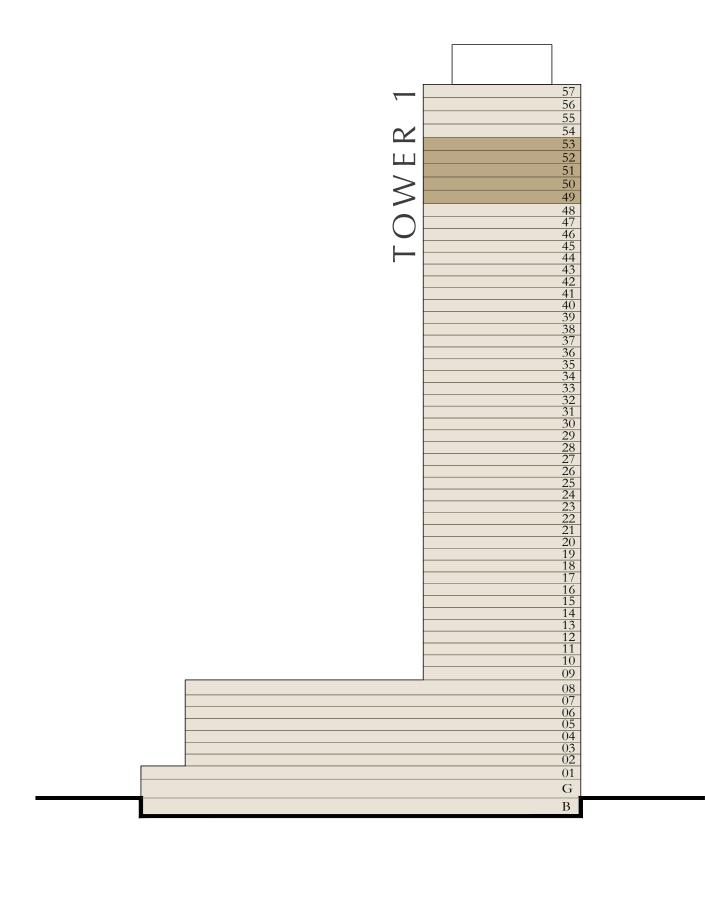
SUITE AREA	3704.62 SQ.FT.	344.17 SQ.M.
BALCONY AREA	768.54 SQ.FT.	71.40 SQ.M.
TOTAL AREA	4473.16 SQ.FT.	415.57 SQ.M.

KEY PLAN LEVEL

49-53

KEY SECTION







Disclaimer: All dimensions are in imperial and metric, and measured from finish to finish excluding construction tolerances. 2. All materials, dimensions, and drawings are approximate only. 3. Information is subject to change without notice, at developer's absolute discretion. 4. Actual area may vary from the stated area. 5. Drawings not to scale. 6. All images used are for illustrative purposes only and do not represent the actual size, features, specifications, fittings, and furnishings. 7. The developer reserves the right to make revisions / alterations, at it's absolute discretion, without any liability whatsoever.



BY ADDRESS RESORTS

TOWER 1

4 BEDROOM | PENTHOUSE

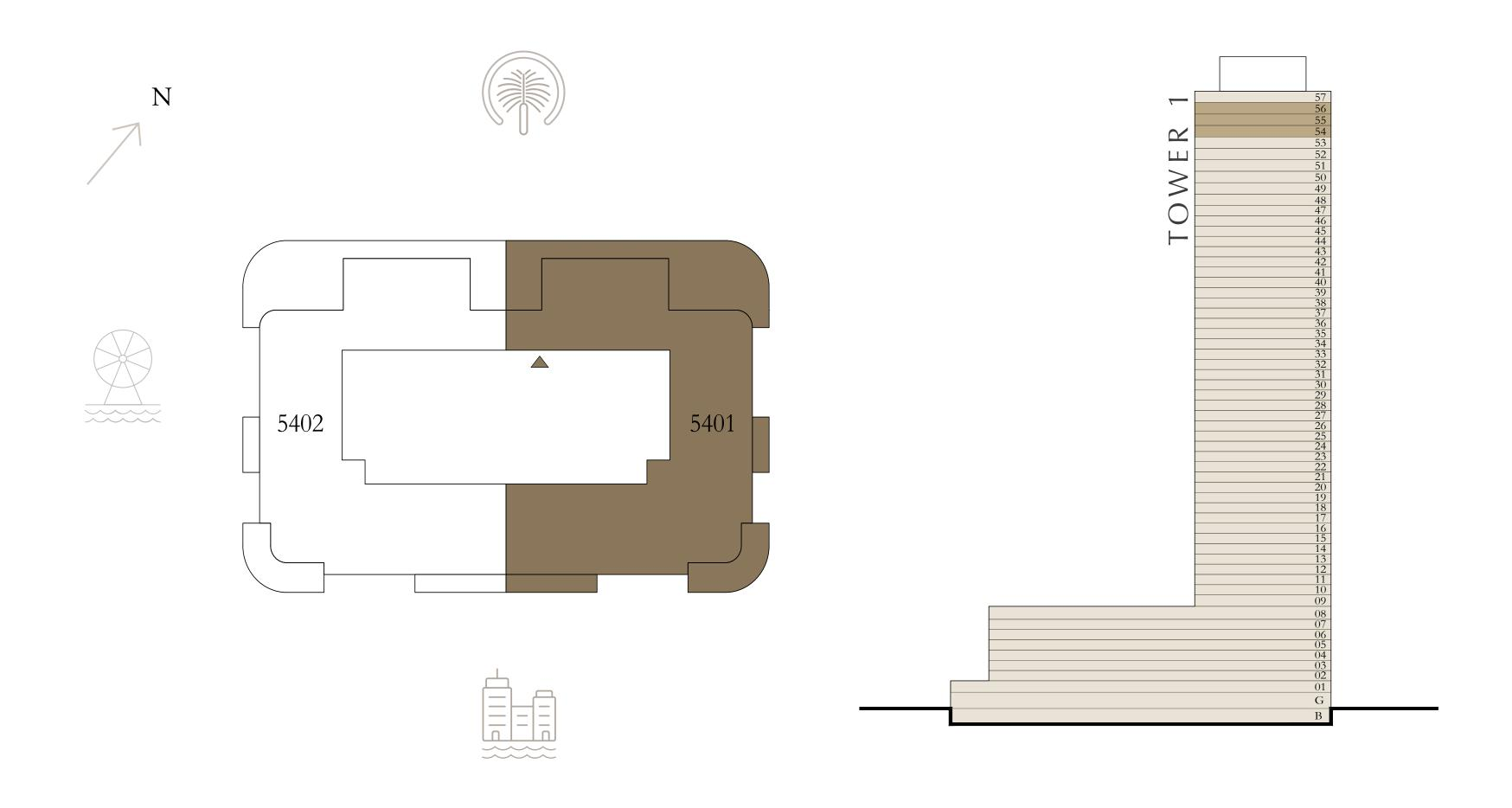
LEVEL 54-56

UNIT 01

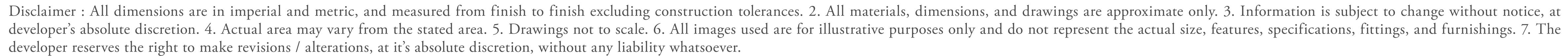
SUITE AREA	3958.21 SQ.FT.	367.73 SQ.M.
BALCONY AREA	1461.85 SQ.FT.	135.81 SQ.M.
TOTAL AREA	5420.06 SQ.FT.	503.54 SQ.M.

KEY PLAN LEVEL

KEY SECTION









BY ADDRESS RESORTS

TOWER 1

4 BEDROOM | PENTHOUSE

LEVEL 54-56

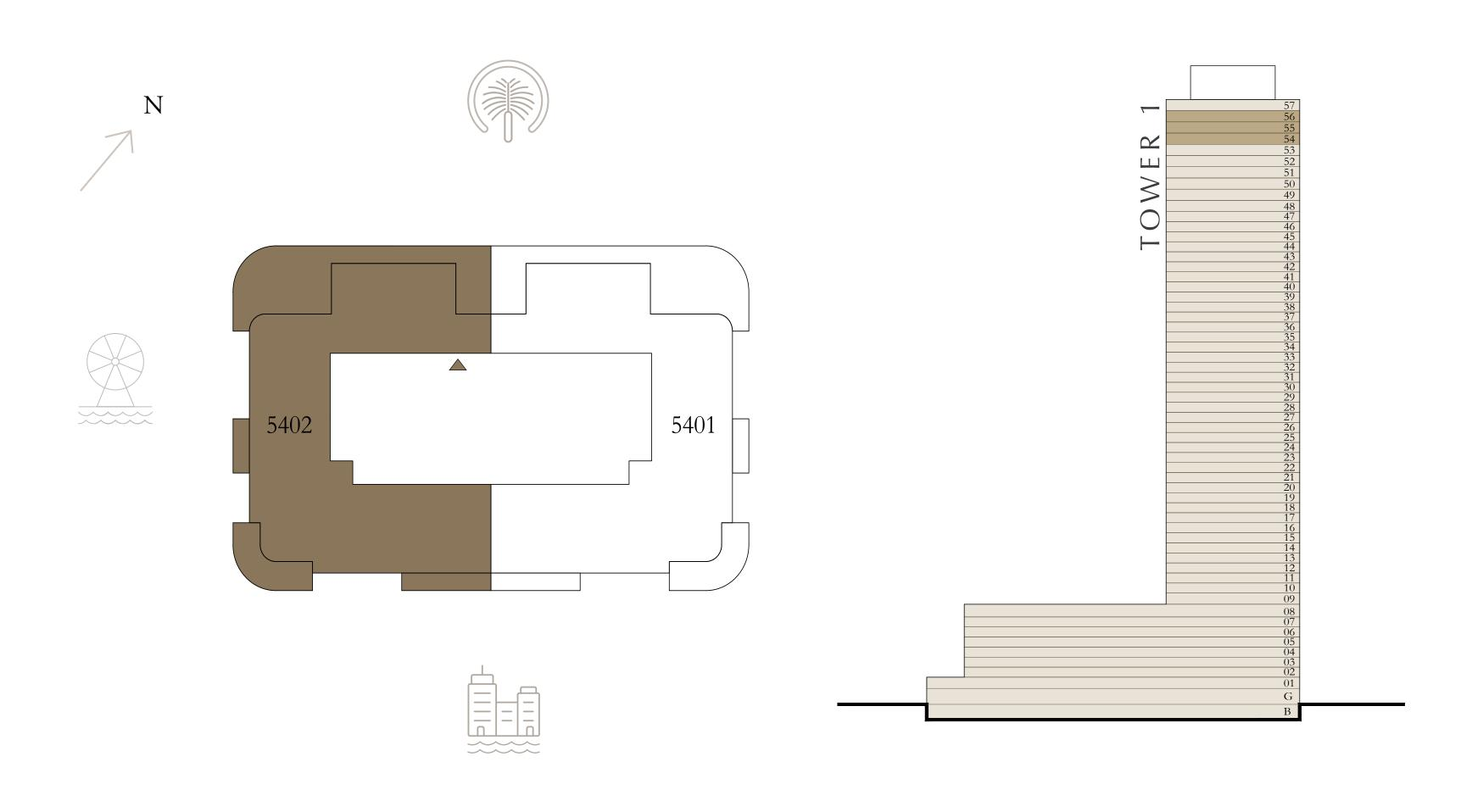
UNIT 02

SUITE AREA	3968.76 SQ.FT.	368.71 SQ.M.
BALCONY AREA	1461.85 SQ.FT.	135.81 SQ.M.
TOTAL AREA	5430.61 SQ.FT.	504.52 SQ.M.

KEY PLAN LEVEL

KEY SECTION

54-56





Disclaimer: All dimensions are in imperial and metric, and measured from finish to finish excluding construction tolerances. 2. All materials, dimensions, and drawings are approximate only. 3. Information is subject to change without notice, at developer's absolute discretion. 4. Actual area may vary from the stated area. 5. Drawings not to scale. 6. All images used are for illustrative purposes only and do not represent the actual size, features, specifications, fittings, and furnishings. 7. The developer reserves the right to make revisions / alterations, at it's absolute discretion, without any liability whatsoever.



BY ADDRESS RESORTS

TOWER 1

6 BEDROOM | PENTHOUSE

LEVEL 57

UNIT 01

SUITE AREA	6562.33 SQ.FT.	609.66 SQ.M.
BALCONY AREA	5121.15 SQ.FT.	475.77 SQ.M.
TOTAL AREA	11683.48 SQ.FT.	1085.43 SQ.M.

KEY PLAN LEVEL

5 7

